Infond Funds

FACT SHEETS

Infond Družbeno odgovorni Infond Dividendni Infond Globalni defenzivni **Infond Evropa** Infond Globalni fleksibilni Infond Globalni delniški Infond Globalni uravnoteženi Infond Kitajska **Infond Megatrendi** Infond Kratkoročne obveznice - EUR Infond Obvezniški - EUR Infond Naložbeni cilj 2040 Infond Razviti trgi **Infond Select** Infond Tehnologija Infond Surovine in energija Infond Zdravstvo Infond Trgi v razvoju Infond ZDA

Infond Funds February 2025

PERFORMANCE - 3 YR

+8,67% +5,45%

PERFORMANCE - 5 YR

+39,22%

Infond Umbrella Fund

Infond Dividendni, developed market equity subfund

Investment policy

The sub-fund systematically selects investments in companies that regularly pay

The investment objective of the sub-fund does not include promoting environmental or social characteristics or sustainable investments, nor does it consider the EU criteria for environmentally sustainable economic activities. The sub-fund avoids investments in activities deemed harmful to society, such as thermal coal, tobacco, and operations related to controversial weapons.

uitable for

The subfund is suitable for investors who are willing to assume higher risk and invest over the long term.

| Top 10 Holdings as at 28.02.2025 | ISIN | % |
|----------------------------------|--------------|------|
| CISCO SYSTEMS | US17275R1023 | 3,04 |
| COSTCO WHOLESALE | US22160K1051 | 3,03 |
| CENTRICA | GB00B033F229 | 2,92 |
| GEA GROUP | DE0006602006 | 2,91 |
| SINGAPORE EXCHANGE | SG1J26887955 | 2,84 |
| SCREEN HOLDINGS | JP3494600004 | 2,80 |
| TENARIS | LU2598331598 | 2,80 |
| PAYCHEX | US7043261079 | 2,78 |
| SNAP-ON | US8330341012 | 2,76 |
| UNIVERSAL MUSIC GROUP | NL0015000IY2 | 2,70 |



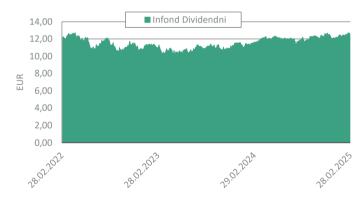


The risk indicator is based on the assumption that investor holds the fund for at least 5 years.

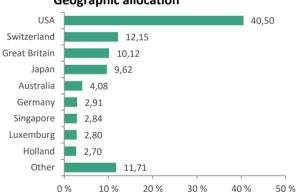
The summary risk indicator is a guide to the level of risk of this product compared to other products. It shows how likely it is that the product will lose money because of movements in the markets or because we are not able to pay you.

We have classified the fund as 4 out of 7, which is a medium risk class. The summary risk indicator is based on an estimate of the magnitude of fluctuations in the value of the asset unit. Depending on the fund's operations in the future, the summary risk indicator may change. The lowest category does not mean a risk-free investment. The Fund does not use any protection for future market performance, so you may lose all or part of your investment.

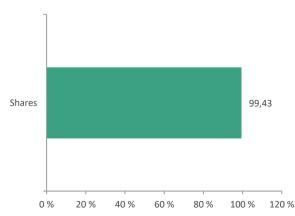
Fund Performance



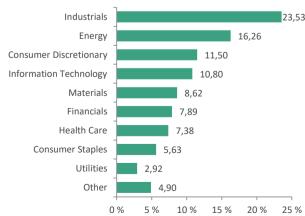
Geographic allocation



Asset allocation



Sector allocation





SAVA INFOND, DRUŽBA ZA UPRAVLJANJE, D.O.O. Ulica Eve Lovše 7, 2000 Maribor

PERFORMANCE - 3 YR

+22,92%

PERFORMANCE - 5 YR

+70,61%

Infond Umbrella Fund

+10,60%

Infond Družbeno odgovorni, developed markets equity subfund

Investment policy

The subfund primarily invests in stocks and equity target funds, with a regional focus predominantly on developed markets. It is a SFDR Article 8 complied, so it selects shares of globally recognized companies that meet both financial criteria and socially responsible business practices in line with the ESG strategy of Infond Družbeno odgovorni (Sustainability Investment Policy, www.infond.si).

Suitable for

The subfund is suitable for investors who are willing to assume higher risk and invest over the long term.

| Top 10 Holdings as at 28.02.2025 | ISIN | % |
|----------------------------------|--------------|------|
| STRYKER | US8636671013 | 3,41 |
| VENTAS | US92276F1003 | 3,30 |
| ZURICH INSURANCE | CH0011075394 | 3,25 |
| BLACKROCK | US09290D1019 | 3,11 |
| ASTRAZENECA | GB0009895292 | 3,09 |
| BOOKING HOLDINGS | US09857L1089 | 3,01 |
| NVIDIA | US67066G1040 | 2,87 |
| JPMORGAN CHASE | US46625H1005 | 2,80 |
| SARTORIUS STEDIM BIOTECH | FR0013154002 | 2,78 |
| PNC | US6934751057 | 2,71 |



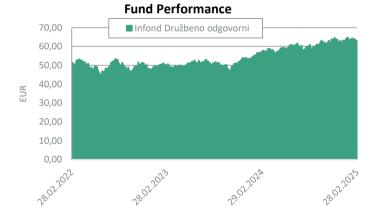
The summary risk indicator



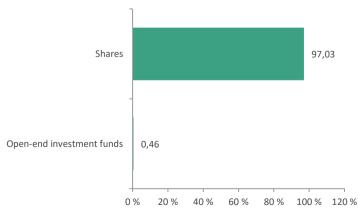
The risk indicator is based on the assumption that investor holds the fund for at least 5 years.

The summary risk indicator is a guide to the level of risk of this product compared to other products. It shows how likely it is that the product will lose money because of movements in the markets or because we are not able to pay you.

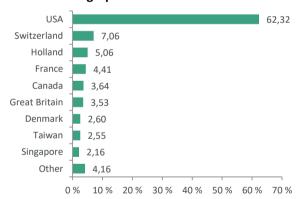
We have classified the fund as 4 out of 7, which is a medium risk class. The summary risk indicator is based on an estimate of the magnitude of fluctuations in the value of the asset unit. Depending on the fund's operations in the future, the summary risk indicator may change. The lowest category does not mean a risk-free investment. The Fund does not use any protection for future market performance, so you may lose all or part of your investment.



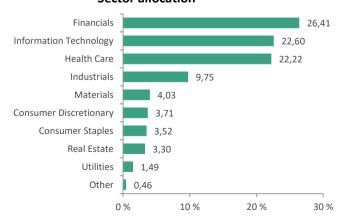
Asset allocation



Geographic allocation



Sector allocation





SAVA INFOND, DRUŽBA ZA UPRAVLJANJE, D.O.O.

Ulica Eve Lovše 7, 2000 Maribor

+8,07%

+22,41%

+51,72%

Infond Umbrella Fund

Infond Evropa, equity subfund

Investment policy

The subfund invests at least 85% of its assets in stocks and shares or units of equity target funds, with a regional focus on Europe. It has no sectoral limitations. It qualifies as a product under Article 8 of the SFDR Regulation, as it promotes environmental and social characteristics, considering that the companies it invests in adhere to good governance practices. The subfund is not obligated to invest in sustainable investments environmentally sustainable economic activities.

Suitable for

The subfund is suitable for investors who are willing to assume higher risk and invest over the long term.

| Top 10 Holdings as at 28.02.2025 | ISIN | % |
|----------------------------------|--------------|------|
| SAP | DE0007164600 | 5,39 |
| ASML HOLDING | NL0010273215 | 5,19 |
| RHEINMETALL | DE0007030009 | 4,43 |
| BNP PARIBAS | FR0000131104 | 3,94 |
| ING GROEP | NL0011821202 | 3,82 |
| INTESA SANPAOLO | IT0000072618 | 3,81 |
| NOVARTIS | CH0012005267 | 3,70 |
| THALES | FR0000121329 | 3,68 |
| NOVO NORDISK | DK0062498333 | 3,62 |
| SCHNEIDER ELECTRIC | FR0000121972 | 3,56 |



The summary risk indicator



The risk indicator is based on the assumption that investor holds the fund for at least 5

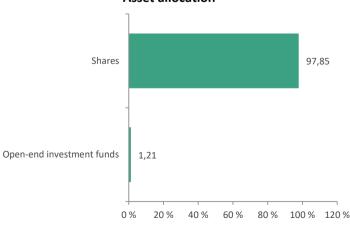
The summary risk indicator is a guide to the level of risk of this product compared to other products. It shows how likely it is that the product will lose money because of movements in the markets or because we are not able to pay you.

We have classified the fund as 4 out of 7, which is a medium risk class. The summary risk indicator is based on an estimate of the magnitude of fluctuations in the value of the asset unit. Depending on the fund's operations in the future, the summary risk indicator may change. The lowest category does not mean a risk-free investment. The Fund does not use any protection for future market performance, so you may lose all or part of your investment.

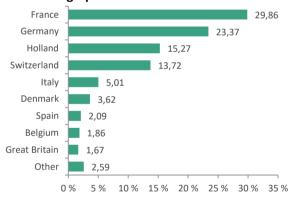
Fund Performance



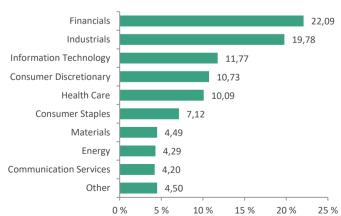
Asset allocation



Geographic allocation



Sector allocation





SAVA INFOND, DRUŽBA ZA UPRAVLJANJE, D.O.O.

Ulica Eve Lovše 7, 2000 Maribor

+6,51%

+4,43%

+9,80%

Infond Umbrella Fund

Infond Globalni defenzivni, mixed subfund

Investment policy

A global mixed defensive subfund with an emphasis on lower volatility and investment stability. Up to 35% of its assets are invested in global equities with no sectoral limitations. As a product aligned with Article 8 of the SFDR Regulation, it promotes environmental and social characteristics, considering that the companies it invests in adhere to good governance practices. The subfund is not obligated to invest in sustainable investments under the SFDR and will not include investments that consider the EU criteria for environmentally sustainable economic activities.

| ISIN |
|------------------------|
| Net asset value (NAV) |
| Total Net Assets (EUR) |
| Initial charge |
| Redemption fee |
| Management fee |
| Inception date |

| Fund overview as at 28.02.2025 |
|--------------------------------|
| SI0021400476 |
| €42,69 |
| 29.573.543 € |
| max. 3% |
| 0% |
| 1,65% |
| 01.07.1995 |

Suitable for

45.00

The subfund is suitable for investors who are willing to assume modest risk and invest over

| Top 10 Holdings as at 28.02.2025 | ISIN | % |
|------------------------------------|--------------|------|
| SIJ - SIJ8 | SI0032104489 | 3,29 |
| REPUBLIC OF SERBIA - SERBIA 1.5 | XS2015296465 | 2,62 |
| REPUBLIC OF ITALY - BTPS 3 | IT0005365165 | 2,41 |
| REPUBLIKA SLOVENIJA - SLOREP 1.5 | SI0002103487 | 2,40 |
| WELLS FARGO - WFC 1.375 | XS1400169931 | 2,33 |
| ERSTE BANK - ERSTBK 0.875 | AT0000A2GH08 | 2,30 |
| FRANCE - FRTR 0.5 | FR0013407236 | 2,19 |
| REPUBLIC OF HUNGARY - REPHUN 1.125 | XS2161992198 | 2,18 |
| ROMANIA - ROMANI 2.875 | XS1420357318 | 2,17 |
| FRANCE - FRTR 4.5 | FR0010773192 | 2,17 |

The summary risk indicator

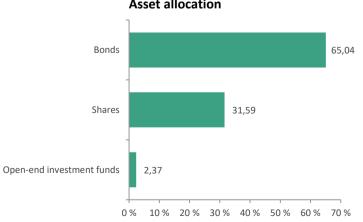


The risk indicator is based on the assumption that investor holds the fund for at least 3 years. The summary risk indicator is a guide to the level of risk of this product compared to other products. It shows how likely it is that the product will lose money because of movements in the markets or because we are not able to pay you.

We have classified the fund as 3 out of 7, which is a medium-low risk class. The summary risk indicator is based on an estimate of the magnitude of fluctuations in the value of the asset unit. Depending on the fund's operations in the future, the summary risk indicator may change. The lowest category does not mean a risk-free investment. The Fund does not use any protection for future market performance, so you may lose all or part of your investment.

Fund Performance

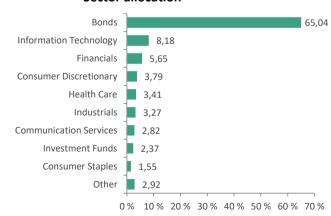




Geographic allocation 21,96 Slovenia 9.86 Holland 5.32 Italy 4,38 Luxemburg 4.24 4,24 Romania 3,88 Germany 3,69 Other

10 % 15 % 20 % 25 % 30 % 35 %

5 % **Sector allocation**





SAVA INFOND, DRUŽBA ZA UPRAVLJANJE, D.O.O.

Ulica Eve Lovše 7, 2000 Maribor

+17,06%

PERFORMANCE - 3 YR

+27,94%

PERFORMANCE - 5 YR

+62,50%

Infond Umbrella Fund

Infond Globalni delniški, equity subfund

Investment policy

Infond Globalni delniški is a global equity subfund, that invests in equities issued by companies worldwide with no sectoral limitation. At least 20 % of its assets is invested in developing countries.

As a product aligned with Article 8 of the SFDR Regulation, it promotes environmental and social characteristics, considering that the companies it invests in adhere to good governance practices. The sub-fund is not obligated to invest in sustainable investments under the SFDR and will not include investments that consider the EU criteria for environmentally sustainable economic activities.

70 % of its assets is invested in developing Egulation, it promotes environmental and enies it invests in adhere to good governance in sustainable investments under the SFDR lee EU criteria for environmentally sustainable Net asset value (NAV) Total Net Assets (EUR) Initial charge Redemption fee Management fee Inception date

ISIN

| Fund overview as at 28.02.2025 |
|--------------------------------|
| SI0021401136 |
| €11,34 |
| 92.804.423 € |
| max. 3% |
| 0% |
| 2,25% |
| 10.10.2008 |

Suitable for

The subfund is suitable for investors who are willing to assume higher risk and invest over the long term

| Top 10 Holdings as at 28.02.2025 | ISIN | % |
|----------------------------------|--------------|------|
| NVIDIA | US67066G1040 | 3,75 |
| META PLATFORMS INC | US30303M1027 | 3,67 |
| TAIWAN SEMICONDUCTOR | US8740391003 | 3,08 |
| ALPHABET | US02079K3059 | 2,91 |
| AMAZON | US0231351067 | 2,86 |
| MICROSOFT | US5949181045 | 2,05 |
| TENCENT HOLDINGS | KYG875721634 | 2,04 |
| MERCADOLIBRE | US58733R1023 | 1,98 |
| ALIBABA GROUP HOLDING | KYG017191142 | 1,87 |
| APPLE | US0378331005 | 1,75 |

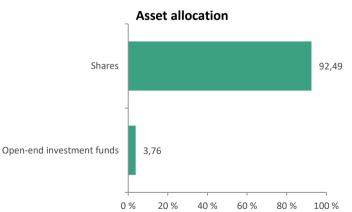
The summary risk indicator

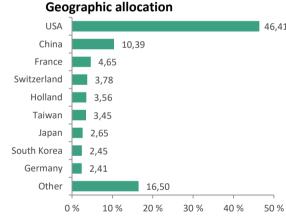


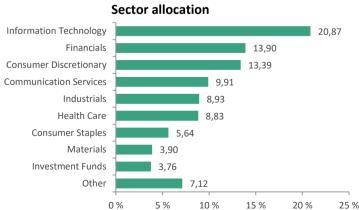
The risk indicator is based on the assumption that investor holds the fund for at least 5 years. The summary risk indicator is a guide to the level of risk of this product compared to other products. It shows how likely it is that the product will lose money because of movements in the markets or because we are not able to pay you.

We have classified the fund as 4 out of 7, which is a medium risk class. The summary risk indicator is based on an estimate of the magnitude of fluctuations in the value of the asset unit. Depending on the fund's operations in the future, the summary risk indicator may change. The lowest category does not mean a risk-free investment. The Fund does not use any protection for future market performance, so you may lose all or part of your investment.

Fund Performance 14,00 12,00 10,00 8,00 4,00 2,00 0,00 2,00 0,00 2,00 0,00 2,00 0,00 2,00 0,00 2,00 0,00 2,00 0,00 2,00 0,00 2,00 0,00 2,00 0,00









SAVA INFOND, DRUŽBA ZA UPRAVLJANJE, D.O.O.

Ulica Eve Lovše 7, 2000 Maribor

+15,18%

PERFORMANCE - 3 VE

+26,28%

PERFORMANCE - 5 YR

+48,44%

Infond Umbrella Fund

Infond Globalni fleksibilni, mixed flexible subfund

Investment policy

Infond Globalni fleksibilni is global mix flexible subfund of Infond Umbrella Funds. It invests in equities and bonds with niether geografical nor sectoral limitation.

The investment objective of the subfund does not include promoting environmental or social characteristics or sustainable investments, nor does it consider the EU criteria for environmentally sustainable economic activities. The subfund avoids investments in activities deemed harmful to society, such as thermal coal, tobacco, and operations related to

Suitable for

Infond Globalni fleksibilni is geared toward investors who are looking for a mixture of safety, income and capital appreciation. The recommended duration of an investment is at least five years.

| Top 10 Holdings as at 28.02.2025 | ISIN | % |
|-----------------------------------|--------------|------|
| NVIDIA | US67066G1040 | 5,18 |
| POZAVAROVALNICA SAVA | SI0021110513 | 3,04 |
| DEUTCHLAND - DBR 0 | DE0001102549 | 2,90 |
| EFSF - EFSF 3.375 | EU000A1G0AT6 | 2,43 |
| NETHERLANDS GOVERNMENT - NETHER 0 | NL0015000B11 | 2,39 |
| FRANCE - FRTR 4.5 | FR0010773192 | 2,30 |
| ASML HOLDING | NL0010273215 | 2,29 |
| ALPHABET | US02079K3059 | 2,23 |
| META PLATFORMS INC | US30303M1027 | 2,02 |
| AMAZON | US0231351067 | 2,01 |



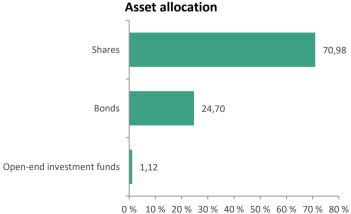
The summary risk indicator



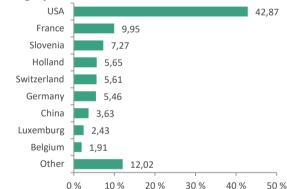
The risk indicator is based on the assumption that investor holds the fund for at least 5 years. The summary risk indicator is a guide to the level of risk of this product compared to other products. It shows how likely it is that the product will lose money because of movements in the markets or because we are not able to pay you.

We have classified the fund as 4 out of 7, which is a medium risk class. The summary risk indicator is based on an estimate of the magnitude of fluctuations in the value of the asset unit. Depending on the fund's operations in the future, the summary risk indicator may change. The lowest category does not mean a risk-free investment. The Fund does not use any protection for future market performance, so you may lose all or part of your investment.

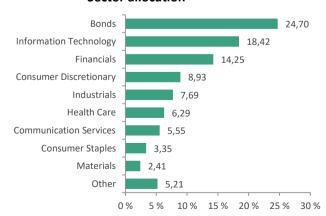








Sector allocation





SAVA INFOND, DRUŽBA ZA UPRAVLJANJE, D.O.O.

Ulica Eve Lovše 7, 2000 Maribor

+12,31%

+19,51%

+38,49%

Infond Umbrella Fund

Infond Globalni uravnoteženi, mixed subfund

Investment policy

Infond Globalni uravnoteženi is the global balanced mixed subfund of the Infond Umbrella Fund. It invests between 35% and 65% of assets in shares and unites of equity target funds without regional or sectoral limitation

As a product aligned with Article 8 of the SFDR Regulation, it promotes environmental and social characteristics, considering that the companies it invests in adhere to good governance practices. The subfund is not obligated to invest in sustainable investments under the SEDR and will not include investments that consider the EU criteria for

environmentally sustainable economic activities

Suitable for

As a mixed subfund, Infond Globalni uravnoteženi is geared toward investors who are looking for a mixture of safety, income and modest capital appreciation. The recommended duration of an investment is at least five years.

| Top 10 Holdings as at 28.02.2025 | ISIN | % |
|-----------------------------------|--------------|------|
| NVIDIA | US67066G1040 | 4,56 |
| NETHERLANDS GOVERNMENT - NETHER 0 | NL0015000B11 | 2,92 |
| DEUTCHLAND - DBR 0 | DE0001102549 | 2,86 |
| FRANCE - FRTR 4.5 | FR0010773192 | 2,44 |
| EFSF - EFSF 3.375 | EU000A1G0AT6 | 2,32 |
| EIB - EIB 0.25 | XS2189259018 | 2,29 |
| REPUBLIC OF ITALY - BTPS 2.45 | IT0005240350 | 2,19 |
| EU - EU 0.1 | EU000A283867 | 2,10 |
| META PLATFORMS INC | US30303M1027 | 2,08 |
| BLACKROCK | US09290D1019 | 2,07 |

Fund overview as at 28.02.2025 SI0021400161 Investment policy Net asset value (NAV) 95.850.590 € Total Net Assets (EUR) Initial charge max. 3% Redemption fee 0% Management fee 2.00% Inception date 01.03.1994

The summary risk indicator

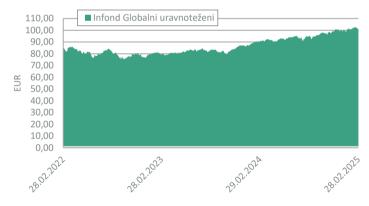


The risk indicator is based on the assumption that investor holds the fund for at least 5

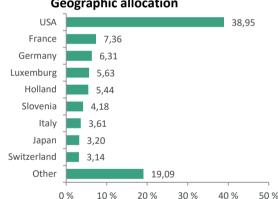
The summary risk indicator is a guide to the level of risk of this product compared to other products. It shows how likely it is that the product will lose money because of movements in the markets or because we are not able to pay you.

We have classified the fund as 3 out of 7, which is a medium-low risk class. The summary risk indicator is based on an estimate of the magnitude of fluctuations in the value of the asset unit. Depending on the fund's operations in the future, the summary risk indicator may change. The lowest category does not mean a risk-free investment. The Fund does not use any protection for future market performance, so you may lose all or part of your investment.

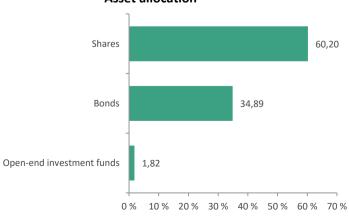
Fund Performance



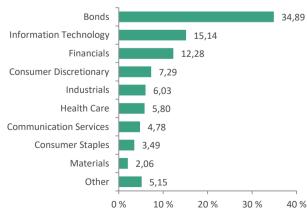
Geographic allocation



Asset allocation



Sector allocation





SAVA INFOND, DRUŽBA ZA UPRAVLJANJE, D.O.O.

Ulica Eve Lovše 7, 2000 Maribor

PERFORMANCE - 3 YR

+36,80%

-8,01%

PERFORMANCE - 5 YF

-4,78%

Infond Umbrella Fund

Infond Kitajska, equity subfund

Investment policy

Infond Kitajska, equity subfund of Infond Umbrella Fund, invests a minimum of 80% of its net assets in equities issued by companies of the subregion wider China (China, Hong Kong and Taiwan). The investment objective of the sub-fund does not include promoting environmental or social characteristics or sustainable investments, nor does it consider the EU criteria for environmentally sustainable economic activities. The sub-fund avoids investments in activities deemed harmful to society, such as thermal coal, tobacco, and operations related to controversial weapons.

Suitable for

The subfund is suitable for investors who are willing to assume higher risk and invest over the long term.

| Top 10 Holdings as at 28.02.2025 | ISIN | % |
|----------------------------------|--------------|------|
| XIAOMI | KYG9830T1067 | 8,76 |
| ALIBABA GROUP HOLDING | KYG017191142 | 8,65 |
| TENCENT HOLDINGS | KYG875721634 | 6,78 |
| TRIP.COM GROUP | KYG9066F1019 | 5,28 |
| JD.COM | KYG8208B1014 | 4,58 |
| BYD | CNE100000296 | 3,82 |
| ISHARES CHINA LARGE CUP ETF | US4642871846 | 3,44 |
| MEITUAN | KYG596691041 | 3,33 |
| INVESCO GOLDEN DRAGON CHINA | US46137V5710 | 3,32 |
| ANTA SPORTS | KYG040111059 | 3,19 |

| | Fund overview as at 28.02.2025 |
|------------------------|--------------------------------|
| ISIN | SI0021401433 |
| Net asset value (NAV) | €12,40 |
| Total Net Assets (EUR) | 5.407.608 € |
| Initial charge | max. 3% |
| Redemption fee | 0% |
| Management fee | 2,25% |
| Inception date | 16.07.2011 |
| | |

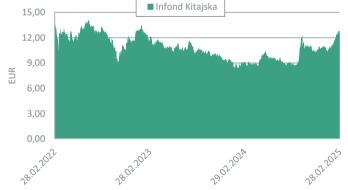
The summary risk indicator

| 1 | 2 | 3 | 4 | 5 | 6 | 7 |
|--------|--------|---|---|--------|----------|---|
| ■ lowe | r risk | | | highei | r risk 🕨 | |

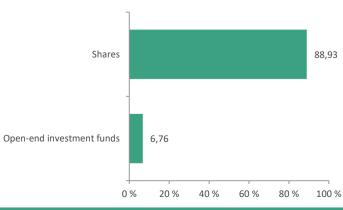
The risk indicator is based on the assumption that investor holds the fund for at least 5 years. The summary risk indicator is a guide to the level of risk of this product compared to other products. It shows how likely it is that the product will lose money because of movements in the markets or because we are not able to pay you.

We have classified the fund as 5 out of 7, which is a medium-high risk class. The summary risk indicator is based on an estimate of the magnitude of fluctuations in the value of the asset unit. Depending on the fund's operations in the future, the summary risk indicator may change. The lowest category does not mean a risk-free investment. The Fund does not use any protection for future market performance, so you may lose all or part of your investment.

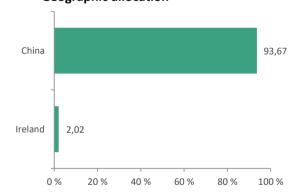
Fund Performance



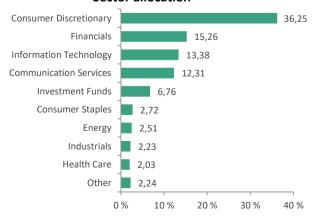
Asset allocation



Geographic allocation



Sector allocation





SAVA INFOND, DRUŽBA ZA UPRAVLJANJE, D.O.O.

Ulica Eve Lovše 7, 2000 Maribor

PERFORMANCE - 3 YR

+4,06%

+2,79%

PERFORMANCE - 5 YR

+0,80%

Infond Umbrella Fund

Infond Kratkoročne obveznice - EUR, bond subfund

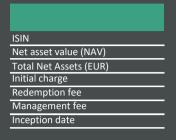
Investment policy

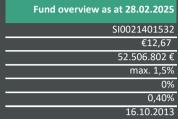
Infond Kratkoročne obveznice - EUR invests a min. of 80% of its net assets in bonds, bond funds and debt securities with average modified duration of portfolio between 1 and 3 years. As a product aligned with Article 8 of the SFDR Regulation, it promotes environmental and social characteristics, considering that the companies it invests in adhere to good governance practices. The sub-fund is not obligated to invest in sustainable investments under the SFDR and will not include investments that consider the EU criteria for environmentally sustainable economic activities.

Suitable for

Investors with low risk tolerance or risk averse investors. A typical investment in a shortterm bond fund is at least 1 year.

| Top 10 Holdings as at 28.02.2025 | ISIN | % |
|-------------------------------------|--------------|------|
| FRTR 3.5 04/25/26 | FR0010916924 | 2,69 |
| EIB - EIB 3.5 | XS0755873253 | 2,62 |
| REPUBLIC OF LITHUANIA - LITHUN 0.95 | XS1619567677 | 2,60 |
| KINGDOM OF SPAIN - SPGB 5.9 | ES00000123C7 | 2,59 |
| EU - EU 3.125 | EU000A3K4EN5 | 2,56 |
| REPUBLIC OF ITALY - BTPS 3 | IT0005365165 | 2,52 |
| REPUBLIC OF AUSTRIA - RAGB 1.2 | AT0000A1FAP5 | 2,47 |
| DEUTSCHLAND - DBR 0.5 | DE0001102440 | 2,37 |
| FRANCE - FRTR 0.5 | FR0013407236 | 2,29 |
| DEUTCHLAND - BKO 2.8 | DE000BU22015 | 2,14 |





The summary risk indicator

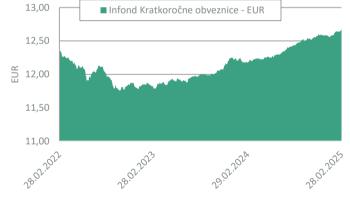
| 1 | 2 | 3 | 4 | 5 | 6 | 7 |
|--------|---------|---|---|------|-----------|----------|
| ■ lowe | er risk | | | high | er risk I | - |

The risk indicator is based on the assumption that investor holds the fund for at least 1 year.

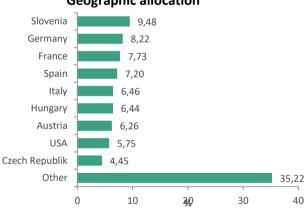
The summary risk indicator is a guide to the level of risk of this product compared to other products. It shows how likely it is that the product will lose money because of movements in the markets or because we are not able to pay you.

We have classified the fund as 2 out of 7, which is a low risk class. The summary risk indicator is based on an estimate of the magnitude of fluctuations in the value of the asset unit. Depending on the fund's operations in the future, the summary risk indicator may change. The lowest category does not mean a risk-free investment. The Fund does not use any protection for future market performance, so you may lose all or part of your investment.

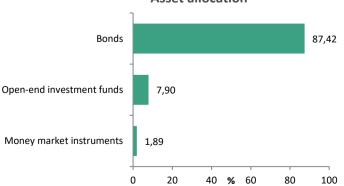
Fund Performance











Sector allocation





SAVA INFOND, DRUŽBA ZA UPRAVLJANJE, D.O.O.

Ulica Eve Lovše 7, 2000 Maribor

+12,89%

PERFORMANCE - 3 YR

+11,83%

PERFORMANCE - 5 YR

+11,72%

Infond Umbrella Fund

Infond Megatrendi, equity subfund

Investment policy

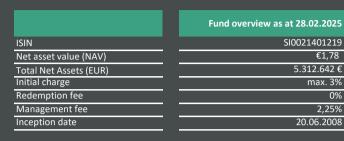
Infond Megatrendi, the equity subfund of the Infond Umbrella Fund, invests in shares of companies whose products and services are part of structural changes in society, the environment, technology and demography (megatrends).

The investment objective of the sub-fund does not include promoting environmental or social characteristics or sustainable investments, nor does it consider the EU criteria for environmentally sustainable economic activities. The sub-fund avoids investments in activities deemed harmful to society, such as thermal coal, tobacco, and operations related to controversial weapons.

Suitable for

The subfund is suitable for investors who are willing to assume higher risk and invest over the long term.

| Top 10 Holdings as at 28.02.2025 | ISIN | % |
|----------------------------------|--------------|------|
| HIMS & HERS HEALTH | US4330001060 | 6,52 |
| AMERICAN WATER WORKS | US0304201033 | 5,16 |
| NOVO NORDISK | DK0062498333 | 4,88 |
| MICROSTRATEGY | US5949724083 | 4,62 |
| MERCADOLIBRE | US58733R1023 | 4,60 |
| KINSALE CAPITAL | US49714P1084 | 3,90 |
| NVIDIA | US67066G1040 | 3,84 |
| ADYEN | NL0012969182 | 3,61 |
| LAM RESEARCH | US5128073062 | 3,61 |
| SHOPIFY | CA82509L1076 | 3,44 |



The summary risk indicator

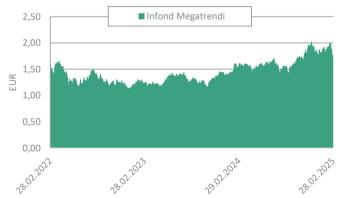


The risk indicator is based on the assumption that investor holds the fund for at least 5 years.

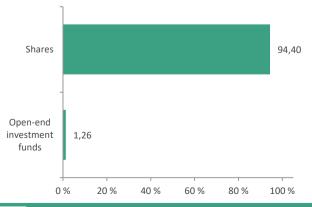
The summary risk indicator is a guide to the level of risk of this product compared to other products. It shows how likely it is that the product will lose money because of movements in the markets or because we are not able to pay you.

We have classified the fund as 5 out of 7, which is a medium-high risk class. The summary risk indicator is based on an estimate of the magnitude of fluctuations in the value of the asset unit. Depending on the fund's operations in the future, the summary risk indicator may change. The lowest category does not mean a risk-free investment. The Fund does not use any protection for future market performance, so you may lose all or part of your investment.

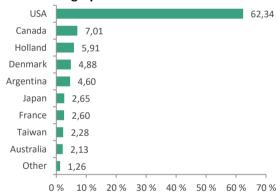
Fund Performance



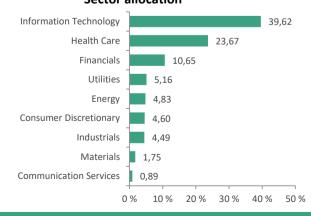
Asset allocation



Geographic allocation



Sector allocation





SAVA INFOND, DRUŽBA ZA UPRAVLJANJE, D.O.O.

Ulica Eve Lovše 7, 2000 Maribor

PERFORMANCE - 3

+14,45%

+25,14%

PERFORMANCE - 5 YR

+59,19%

Infond Umbrella Fund

Infond Naložbeni cilj 2040, target date subfund

Investment policy

A professionally managed, well-diversified investment portfolio in a single fund. Infond Naložbeni cilj 2040 allocates assets among equity, bond and money market instruments based on its investment strategy.

The investment objective of the subfund does not include promoting environmental or social characteristics or sustainable investments, nor does it consider the EU criteria for environmentally sustainable economic activities. The subfund avoids investments in activities deemed harmful to society, such as thermal coal, tobacco, and operations related to

Suitable for

Above all for investors with financial goal targeted around year 2040. On basis of its investment policy the subfund will gradualy turn from perdominantly equity to perdominantly bond subfund as aproaching year 2040.

| Top 10 Holdings as at 28.02.2025 | | % |
|---|--------------|------|
| ISHARES EURO AGGREGATE BOND | IE00B3DKXQ41 | 4,56 |
| ISHARES CORE EURO GOVERNMENT BOND | IE00B4WXJJ64 | 4,32 |
| ISHARES EURO CORPORATE BOND EX-FINANCIALS | IE00B4L5ZG21 | 3,26 |
| ISHARES EUR HIGH YIELD CORP | IE00B66F4759 | 2,96 |
| MICROSOFT | US5949181045 | 2,86 |
| NVIDIA | US67066G1040 | 2,85 |
| APPLE | US0378331005 | 2,55 |
| AMAZON | US0231351067 | 2,51 |
| SPDR BLOOMBERG BARCLAYS 1-3 | IE00B6YX5F63 | 2,20 |
| TAIWAN SEMICONDUCTOR | US8740391003 | 1,68 |
| | | |



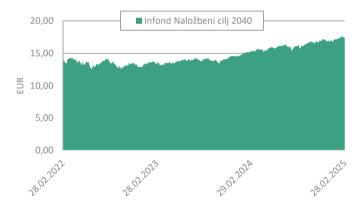
The summary risk indicator



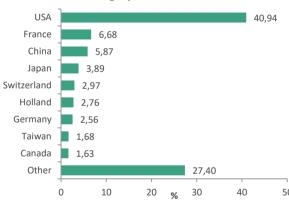
The risk indicator is based on the assumption that investor holds the fund for at least 3 years. The summary risk indicator is a guide to the level of risk of this product compared to other products. It shows how likely it is that the product will lose money because of movements in the markets or because we are not able to pay you.

We have classified the fund as 4 out of 7, which is a medium risk class. The summary risk indicator is based on an estimate of the magnitude of fluctuations in the value of the asset unit. Depending on the fund's operations in the future, the summary risk indicator may change. The lowest category does not mean a risk-free investment. The Fund does not use any protection for future market performance, so you may lose all or part of your investment.

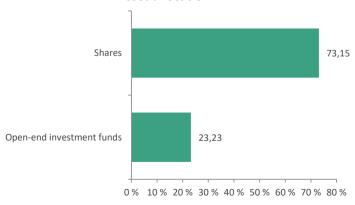
Fund Performance



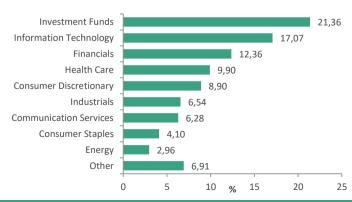
Geographic allocation



Asset allocation



Sector allocation





SAVA INFOND, DRUŽBA ZA UPRAVLJANJE, D.O.O.
Ulica Eve Lovše 7, 2000 Maribor

+3,61%

PERFORMANCE - 1 YR

-7,83%

PERFORMANCE - 5 YR

-12,13%

Infond Umbrella Fund

Infond Obvezniški - EUR, bond subfund

Investment policy

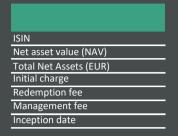
Infond Obvezniški - EUR, the bond subfund of Infond Umbrella Funds, invests a minimum of 80% of its net assets in bond funds and debt securities of issuers anywhere in the world, at least 70% are nominated in EURO.

As a product aligned with Article 8 of the SFDR Regulation, it promotes environmental and social characteristics, considering that the companies it invests in adhere to good governance practices. The sub-fund is not obligated to invest in sustainable investments under the SFDR and will not include investments that consider the EU criteria for environmentally sustainable economic activities.

Suitable for

Investors with low risk tolerance or risk averse investors.

| K7 4,75 |
|---------|
| 67 4,47 |
| 92 4,43 |
| 49 4,31 |
| 50 4,07 |
| T6 4,05 |
| 11 3,99 |
| 18 3,75 |
| 77 3,38 |
| 37 3,36 |
| |





The summary risk indicator

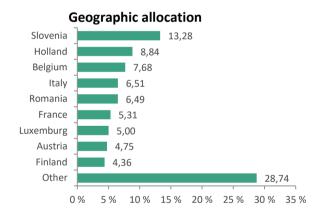
| 1 | 2 | 3 | 4 | 5 | 6 | 7 |
|--------|---------|---|---|------|-----------|----------|
| ■ lowe | er risk | | | high | er risk I | - |

The risk indicator is based on the assumption that investor holds the fund for at least 3 years.

The summary risk indicator is a guide to the level of risk of this product compared to other products. It shows how likely it is that the product will lose money because of movements in the markets or because we are not able to pay you.

We have classified the fund as 2 out of 7, which is a low risk class. The summary risk indicator is based on an estimate of the magnitude of fluctuations in the value of the asset unit. Depending on the fund's operations in the future, the summary risk indicator may change. The lowest category does not mean a risk-free investment. The Fund does not use any protection for future market performance, so you may lose all or part of your investment.

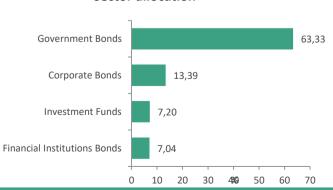
Fund Performance 13,50 13,00 12,50 11,50 11,00 10,50 10,00 880.720.7 10,00 10,00 10,00 10,00 10,00



Asset allocation

Bonds 83,76 Open-end investment funds 7,20 0 20 40 % 60 80 100

Sector allocation





SAVA INFOND, DRUŽBA ZA UPRAVLJANJE, D.O.O.

Ulica Eve Lovše 7, 2000 Maribor

0%

2.25%

+15,59%

+31,25%

+72,28%

Infond Umbrella Fund

Infond Razviti trgi, developed markets equity subfund

Investment policy

Infond Razviti trgi is an equity subfund of the Infond Umbrella Fund. It invests a minimum of 80% of its net assets in equities issued by companies anywhere in the developed world with

As a product aligned with Article 8 of the SFDR Regulation, it promotes environmental and social characteristics, considering that the companies it invests in adhere to good governance and will not include investments that consider the EU criteria for environmentally sustainable economic activities.

Suitable for

The subfund is suitable for investors who are willing to assume higher risk and invest over the

| Top 10 Holdings as at 28.02.2025 | ISIN | % |
|----------------------------------|--------------|------|
| APPLE | US0378331005 | 4,53 |
| MICROSOFT | US5949181045 | 4,03 |
| NVIDIA | US67066G1040 | 3,56 |
| AMAZON | US0231351067 | 3,56 |
| ALPHABET | US02079K3059 | 2,66 |
| META PLATFORMS INC | US30303M1027 | 2,09 |
| JPMORGAN CHASE | US46625H1005 | 1,82 |
| BROADCOM | US11135F1012 | 1,79 |
| SALESFORCE | US79466L3024 | 1,67 |
| ISHARES MSCI CANADA ETF | US4642865095 | 1,55 |
| | | |



The summary risk indicator

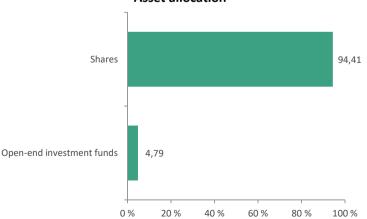
| 1 | 2 | 3 | 4 | 5 | 6 | 7 |
|--------|--------|---|---|-------|----------|---|
| ■ lowe | r risk | | | highe | r risk 🕨 | |

The risk indicator is based on the assumption that investor holds the fund for at least 5 years. The summary risk indicator is a guide to the level of risk of this product compared to other products. It shows how likely it is that the product will lose money because of movements in the markets or because we are not able to pay you.

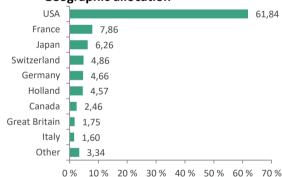
We have classified the fund as 4 out of 7, which is a medium risk class. The summary risk indicator is based on an estimate of the magnitude of fluctuations in the value of the asset unit. Depending on the fund's operations in the future, the summary risk indicator may change. The lowest category does not mean a risk-free investment. The Fund does not use any protection for future market performance, so you may lose all or part of your investment.

Fund Performance 24.00 ■ Infond Razviti trgi 18,00 16,00 14,00 12,00 6,00

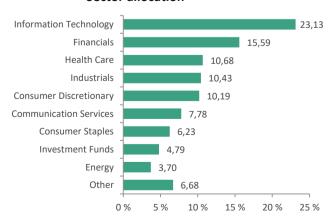
Asset allocation



Geographic allocation



Sector allocation





SAVA INFOND, DRUŽBA ZA UPRAVLJANJE, D.O.O.

Ulica Eve Lovše 7, 2000 Maribor

PERFORMANCE - 1 YR

+11,96%

+34,17%

+87,85%

Infond Umbrella Fund

Infond Select, developed market equity subfund

Investment policy

Infond Select is a global equity subfund of developed markets. The subfund has no sectoral limitation. Its assets are invested in a focused portfolio of between 25 and 40 high quality business that are potentially positioned for long-term growth. As a product aligned with Article 8 of the SFDR Regulation, it promotes environmental and social characteristics, considering that the companies it invests in adhere to good governance practices. The sub-fund is not obligated to invest in sustainable investments under the SFDR and will not include investments that consider the EU criteria for environmentally sustainable economic activities.

Suitable for

The subfund is suitable for investors who are willing to assume higher risk and invest over the long term.

| Top 10 Holdings as at 28.02.2025 | ISIN | % |
|----------------------------------|--------------|------|
| BERKSHIRE HATHAWAY | US0846707026 | 4,86 |
| MICROSOFT | US5949181045 | 4,54 |
| AMAZON | US0231351067 | 4,41 |
| PINTEREST | US72352L1061 | 4,40 |
| APPLE | US0378331005 | 3,77 |
| NVIDIA | US67066G1040 | 3,74 |
| NESTLE | CH0038863350 | 3,68 |
| HEINEKEN | NL0000009165 | 3,64 |
| ALPHABET | US02079K3059 | 3,64 |
| ROCHE HOLDING | CH0012032048 | 3,44 |

| | Fund overview as at 28.02.2025 |
|------------------------|--------------------------------|
| ISIN | SI0021400344 |
| Net asset value (NAV) | €28,83 |
| Total Net Assets (EUR) | 31.463.824 € |
| Initial charge | max. 3% |
| Redemption fee | 0% |
| Management fee | 2,25% |
| Inception date | 01.08.2007 |
| | |

The summary risk indicator

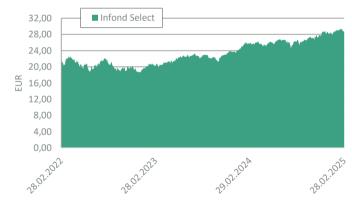


The risk indicator is based on the assumption that investor holds the fund for at least 5

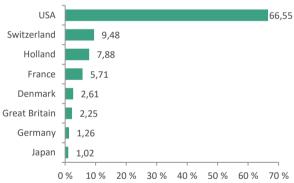
The summary risk indicator is a guide to the level of risk of this product compared to other products. It shows how likely it is that the product will lose money because of movements in the markets or because we are not able to pay you.

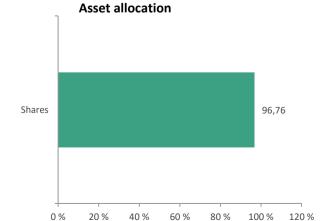
We have classified the fund as 4 out of 7, which is a medium risk class. The summary risk indicator is based on an estimate of the magnitude of fluctuations in the value of the asset unit. Depending on the fund's operations in the future, the summary risk indicator may change. The lowest category does not mean a risk-free investment. The Fund does not use any protection for future market performance, so you may lose all or part of your investment.

Fund Performance

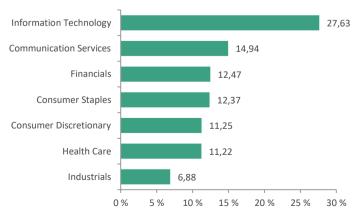


Geographic allocation





Sector allocation





SAVA INFOND, DRUŽBA ZA UPRAVLJANJE, D.O.O. Ulica Eve Lovše 7, 2000 Maribor

PERFORMANCE - 1 VE

+1,55%

PERFORMANCE - 3 YR

+12,91%

PERFORMANCE - 5 YR

+60,60%

Infond Umbrella Fund

Infond Surovine in energija, equity subfund

Investment policy

Infond Surovine in energija (Equity Subfund of Infond Umbrella Fund) invests primarily in common stocks and normally invests at least 80% of assets in securities of companies from sectors Energy and Materials, according to GICS classification.

The investment objective of the subfund does not include promoting environmental or social characteristics or sustainable investments, nor does it consider the EU criteria for environmentally sustainable economic activities. The subfund avoids investments in activities deemed harmful to society, such as thermal coal, tobacco, and operations related to controversial weapons.

Suitable for

The subfund is suitable for investors who are willing to assume higher risk and invest over the long term.

| Top 10 Holdings as at 28.02.2025 | ISIN | % |
|----------------------------------|--------------|------|
| EXXON MOBIL | US30231G1022 | 8,53 |
| CHEVRON | US1667641005 | 8,26 |
| LINDE | IE000S9YS762 | 5,03 |
| DIAMONDBACK ENERGY | US25278X1090 | 4,38 |
| EOG RESOURCES | US26875P1012 | 4,10 |
| CONOCO PHILLIPS | US20825C1045 | 3,90 |
| BP PLC | GB0007980591 | 3,30 |
| AIR LIQUIDE | FR0000120073 | 3,30 |
| ISHARES GLOBAL MATERIALS | US4642886950 | 2,95 |
| BHP GROUP | AU000000BHP4 | 2,94 |

| | Fund overview as at 28.02.2025 |
|------------------------|--------------------------------|
| ISIN | SI0021400500 |
| Net asset value (NAV) | €15,13 |
| Total Net Assets (EUR) | 8.021.702 € |
| Initial charge | max. 3% |
| Redemption fee | 0% |
| Management fee | 2,25% |
| Inception date | 03.10.2005 |
| | |

The summary risk indicator

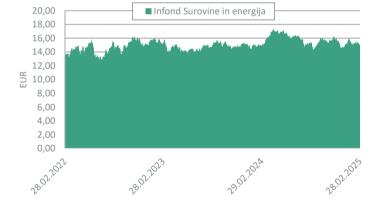


The risk indicator is based on the assumption that investor holds the fund for at least 5 years.

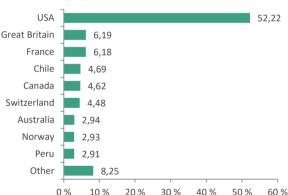
The summary risk indicator is a guide to the level of risk of this product compared to other products. It shows how likely it is that the product will lose money because of movements in the markets or because we are not able to pay you.

We have classified the fund as 6 out of 7, which is the second-highest risk class. The summary risk indicator is based on an estimate of the magnitude of fluctuations in the value of the asset unit. Depending on the fund's operations in the future, the summary risk indicator may change. The lowest category does not mean a risk-free investment. The Fund does not use any protection for future market performance, so you may lose all or part of your investment.

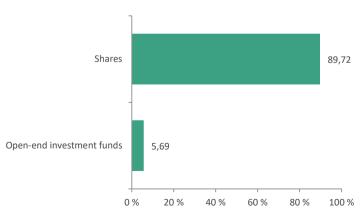
Fund Performance



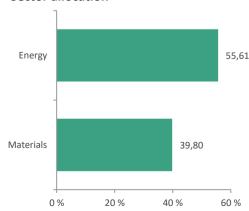
Geographic allocation



Asset allocation



Sector allocation





SAVA INFOND, DRUŽBA ZA UPRAVLJANJE, D.O.O.
Ulica Eve Lovše 7, 2000 Maribor
Tel: 02 229 74 40, Fax: 02 229 74 89; E: info@infond.si

PERFORMANCE - 1 YR

+21,28%

+65,95%

+151,28%

Infond Umbrella Fund

Infond Tehnologija, equity subfund

Investment policy

Infond Tehnologija, the equity subfund of the Infond Umbrella Fund, invests primarly in equities of companies from IT and IT related companies without geografical limitation. As a product aligned with Article 8 of the SFDR Regulation, it promotes environmental and social characteristics, considering that the companies it invests in adhere to good governance practices. The sub-fund is not obligated to invest in sustainable investments environmentally sustainable economic activities.

Suitable for

The subfund is suitable for investors who are willing to assume higher risk and invest

| Top 10 Holdings as at 28.02.2025 | ISIN | % |
|----------------------------------|--------------|------|
| NVIDIA | US67066G1040 | 8,23 |
| BROADCOM | US11135F1012 | 7,26 |
| ARISTA NETWORKS | US0404132054 | 7,10 |
| SERVICENOW | US81762P1021 | 7,08 |
| MICROSOFT | US5949181045 | 6,58 |
| META PLATFORMS INC | US30303M1027 | 4,63 |
| ASML HOLDING | NL0010273215 | 4,45 |
| APPLE | US0378331005 | 4,38 |
| AMAZON | US0231351067 | 4,28 |
| ALPHABET | US02079K3059 | 4,12 |

| | Fund overview as at 28.02.2025 |
|------------------------|--------------------------------|
| ISIN | SI0021400914 |
| Net asset value (NAV) | €153,08 |
| Total Net Assets (EUR) | 245.574.242 € |
| Initial charge | max. 3% |
| Redemption fee | 0% |
| Management fee | 2,25% |
| Inception date | 01.10.2007 |

The summary risk indicator

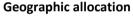
| 1 | 2 | 3 | 4 | 5 | 6 | 7 |
|----------------------------|---|---|---|---|---|---|
| ✓ lower risk higher risk ► | | | | | | |

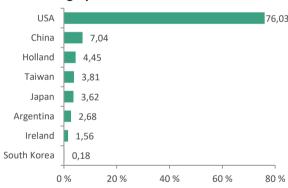
The risk indicator is based on the assumption that investor holds the fund for at least 5

The summary risk indicator is a guide to the level of risk of this product compared to other products. It shows how likely it is that the product will lose money because of movements in the markets or because we are not able to pay you.

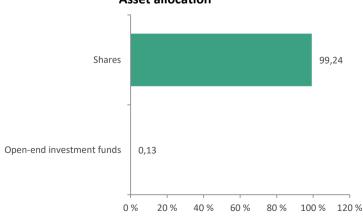
We have classified the fund as 5 out of 7, which is a medium-high risk class. The summary risk indicator is based on an estimate of the magnitude of fluctuations in the value of the asset unit. Depending on the fund's operations in the future, the summary risk indicator may change. The lowest category does not mean a risk-free investment. The Fund does not use any protection for future market performance, so you may lose all or part of your investment.

Fund Performance ■ Infond Tehnologija 180,00 160,00 140.00 120,00 H 100,00 80,00 60.00 40,00 20,00 0.00

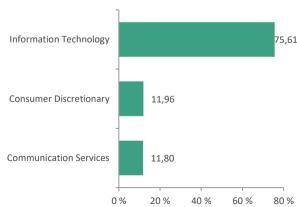




Asset allocation



Sector allocation





SAVA INFOND, DRUŽBA ZA UPRAVLJANJE, D.O.O.

Ulica Eve Lovše 7, 2000 Maribor

+18,45%

+25,10%

Infond Umbrella Fund

+21,99%

Infond Trgi v razvoju, equity subfund

Investment policy

Infond Trgi v razvoju (Equity Subfund of Infond Umbrella Fund) invests primarily in equities of companies based in the Emerging markets, without sectoral limitation. The investment objective of the subfund does not include promoting environmental or social characteristics or sustainable investments, nor does it consider the EU criteria for environmentally sustainable economic activities. The subfund avoids investments in activities deemed harmful to society, such as thermal coal, tobacco, and operations related to controversial weapons.

Suitable for

The subfund is suitable for investors who are willing to assume higher risk and invest

| Top 10 Holdings as at 28.02.2025 | ISIN | % |
|----------------------------------|--------------|------|
| TAIWAN SEMICONDUCTOR | US8740391003 | 7,00 |
| XIAOMI | KYG9830T1067 | 6,11 |
| TENCENT HOLDINGS | KYG875721634 | 4,74 |
| ISHARES MSCI TAIWAN INDEX FUND | US46434G7723 | 3,85 |
| NASPERS | ZAE000325783 | 3,34 |
| MAKEMYTRIP | MU0295S00016 | 3,33 |
| MERCADOLIBRE | US58733R1023 | 3,22 |
| ALIBABA GROUP HOLDING | KYG017191142 | 3,13 |
| SAMSUNG | US7960508882 | 2,93 |
| ICICI BANK | US45104G1040 | 2,92 |

| | Fund o |
|------------------------|--------|
| ISIN | |
| Net asset value (NAV) | |
| Total Net Assets (EUR) | |
| Initial charge | |
| Redemption fee | |
| Management fee | |
| Inception date | |
| | |

| Fund overview as at 28.03 | 2.2025 |
|---------------------------|---------|
| SI00214 | 00518 |
| € | 30,57 |
| 36.673 | 3.166 € |
| m | ax. 3% |
| | 0% |
| | 2,25% |
| 03.10 | 0.2005 |

The summary risk indicator



The risk indicator is based on the assumption that investor holds the fund for at least 5

The summary risk indicator is a guide to the level of risk of this product compared to other products. It shows how likely it is that the product will lose money because of movements in the markets or because we are not able to pay you.

We have classified the fund as 5 out of 7, which is a medium-high risk class. The summary risk indicator is based on an estimate of the magnitude of fluctuations in the value of the asset unit. Depending on the fund's operations in the future, the summary risk indicator may change. The lowest category does not mean a risk-free investment. The Fund does not use any protection for future market performance, so you may lose all or part of your investment.

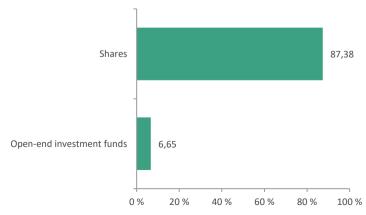
Geographic allocation

Fund Performance 36,00 ■ Infond Trgi v razvoju 32.00 28,00 24,00 20,00 16,00 8,00 4,00 0,00

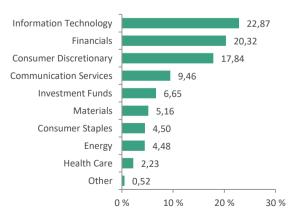


India 16.06 Taiwan South Korea Brazil South Africa Argentina Mexico 2.93 Saudi Arabia 2.80 Other 20 % 40 %

Asset allocation



Sector allocation





SAVA INFOND, DRUŽBA ZA UPRAVLJANJE, D.O.O. Ulica Eve Lovše 7, 2000 Maribor

PERFORMANCE - 3 YR

+39,14%

PERFORMANCE - 5 YR

+94,36%

Infond Umbrella Fund

+18,03%

Infond ZDA, equity subfund

Investment policy

Infond ZDA invests mainly in the shares of companies with the registered office or predominant part of operations in United States of America. The fund has no sectoral limitation

As a product aligned with Article 8 of the SFDR Regulation, it promotes environmental and social characteristics, considering that the companies it invests in adhere to good governance practices. The sub-fund is not obligated to invest in sustainable investments under the SFDR and will not include investments that consider the EU criteria for environmentally sustainable economic activities.

Suitable for

The subfund is suitable for investors who are willing to assume higher risk and invest over the long term.

| Top 10 Holdings as at 28.02.2025 | ISIN | % |
|----------------------------------|--------------|------|
| NVIDIA | US67066G1040 | 5,69 |
| APPLE | US0378331005 | 5,07 |
| AMAZON | US0231351067 | 4,60 |
| MICROSOFT | US5949181045 | 3,98 |
| ALPHABET | US02079K3059 | 3,53 |
| META PLATFORMS INC | US30303M1027 | 3,21 |
| SALESFORCE | US79466L3024 | 2,69 |
| APPLIED MATERIALS | US0382221051 | 2,46 |
| JPMORGAN CHASE | US46625H1005 | 2,36 |
| ANALOG DEVICES | US0326541051 | 2,32 |



The summary risk indicator

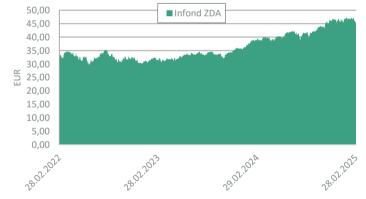


The risk indicator is based on the assumption that investor holds the fund for at least 5 years.

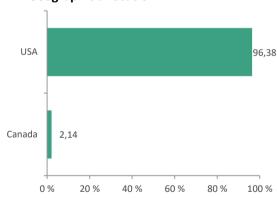
The summary risk indicator is a guide to the level of risk of this product compared to other products. It shows how likely it is that the product will lose money because of movements in the markets or because we are not able to pay you.

We have classified the fund as 5 out of 7, which is a medium-high risk class. The summary risk indicator is based on an estimate of the magnitude of fluctuations in the value of the asset unit. Depending on the fund's operations in the future, the summary risk indicator may change. The lowest category does not mean a risk-free investment. The Fund does not use any protection for future market performance, so you may lose all or part of your investment.

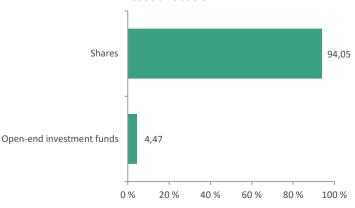
Fund Performance



Geographic allocation



Asset allocation



Sector allocation





SAVA INFOND, DRUŽBA ZA UPRAVLJANJE, D.O.O.
Ulica Eve Lovše 7, 2000 Maribor

+5,50%

PERFORMANCE - 3 Y

+18,77%

PERFORMANCE - 5 YR

+47,08%

Infond Umbrella Fund

Infond Zdravstvo, equity subfund

Investment policy

Infond Zdravstvo, equity subfund of Infond Umbrella fund invests mainly in the shares of sectorally limited portfolios of companies from the Healthcare sector (pharmaceuticals and biotechnology, medical equipment industry...).

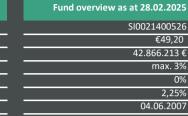
As a product aligned with Article 8 of the SFDR Regulation, it promotes environmental and social characteristics, considering that the companies it invests in adhere to good governance practices. The sub-fund is not obligated to invest in sustainable investments under the SFDR and will not include investments that consider the EU criteria for environmentally sustainable economic activities.

Suitable for

The subfund is suitable for investors who are willing to assume higher risk and invest

| Top 10 Holdings as at 28.02.2025 | ISIN | % |
|----------------------------------|--------------|------|
| ELI LILY & CO | US5324571083 | 9,26 |
| UNITEDHEALTH | US91324P1021 | 6,55 |
| BOSTON SCIENTIFIC | US1011371077 | 4,98 |
| INTUITIVE SURGICAL | US46120E6023 | 4,55 |
| ABBOTT LABORATORIES | US0028241000 | 3,96 |
| ABBVIE | US00287Y1091 | 3,84 |
| ASTRAZENECA | GB0009895292 | 3,82 |
| ROCHE HOLDING | CH0012032048 | 3,79 |
| NOVO NORDISK | US6701002056 | 3,66 |
| MERCK & CO | US58933Y1055 | 3,33 |





The summary risk indicator

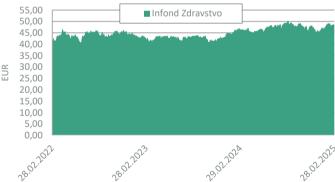


The risk indicator is based on the assumption that investor holds the fund for at least 5 years.

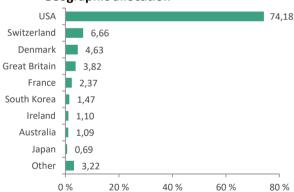
The summary risk indicator is a guide to the level of risk of this product compared to other products. It shows how likely it is that the product will lose money because of movements in the markets or because we are not able to pay you.

We have classified the fund as 4 out of 7, which is a medium risk class. The summary risk indicator is based on an estimate of the magnitude of fluctuations in the value of the asset unit. Depending on the fund's operations in the future, the summary risk indicator may change. The lowest category does not mean a risk-free investment. The Fund does not use any protection for future market performance, so you may lose all or part of your investment.

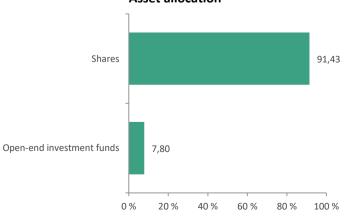
Geographic allocation



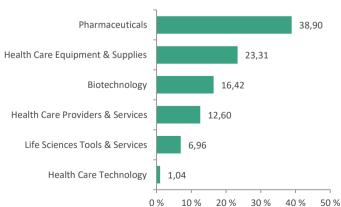
Geographic allocation



Asset allocation



Sector allocation





SAVA INFOND, DRUŽBA ZA UPRAVLJANJE, D.O.O.

Ulica Eve Lovše 7, 2000 Maribor



Please refer to the Prospectus, including the management rules of the Infond Umbrella Fund, and the Key Investor Information Document of each subfund. All documents and information regarding the operations of the Infond Umbrella Fund subfunds are published on the website www.infond.si, under the presentation tabs of each individual subfund in Slovene language.

The subfunds included in the monthly report of the Infond Umbrella Fund are suitable for investors who plan to save in the fund for at least the recommended number of years, are willing to take on certain investment risks, and are aware of the possibility of loss of assets. The funds are intended for investors who have free financial resources and wish to diversify them into various forms of investments. Investors do not need specific knowledge and experience with mutual funds and financial markets to invest in the fund.

The subfunds of the Infond Umbrella Fund are actively managed. The performance is measured against the benchmark index, which is stated in the Key Investor Information Document of each subfund. The fund's investment portfolio is not constrained by the investment structure of the benchmark index, but part of the fund's investments often also constitute a part of the benchmark index.

Past performance does not perdict future returns. The maximum entry fees can reach up to 3%, and the maximum exit fees up to 3%. The mentioned fees reduce the displayed return. Future performance is subject to taxation which depends on the personal situation of each investor, and which may change in the future. What you will get will vary depending on how the market performs and how long you keep the investment. Sava Infond, družba za upravljanje, d.o.o., Ulica Eve Lovše 7, SI-2000 Maribor.

Tel.:+386 2 229 7440, Mail: info(at)infond.si, www.infond.si. Our languages of communication are Slovene, English and German.