# **Infond Funds**

## **FACT SHEETS**

Infond Družbeno odgovorni Infond Dividendni Infond Globalni defenzivni **Infond Evropa** Infond Globalni fleksibilni Infond Globalni delniški Infond Globalni uravnoteženi Infond Kitajska **Infond Megatrendi** Infond Kratkoročne obveznice - EUR Infond Obvezniški - EUR Infond Naložbeni cilj 2040 **Infond Select Infond Razviti trgi** Infond Tehnologija Infond Surovine in energija **Infond Zdravstvo** Infond Trgi v razvoju Infond ZDA

Infond Funds October 2024

PERFORMANCE - 3 YR

+12,81%

+4,59%

PERFORMANCE - 5 YR

+22,15%

### Infond Umbrella Fund

# Infond Dividendni, developed market equity subfund

### **Investment policy**

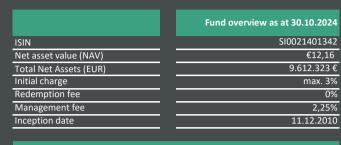
The sub-fund systematically selects investments in companies that regularly pay

The investment objective of the sub-fund does not include promoting environmental or social characteristics or sustainable investments, nor does it consider the EU criteria for environmentally sustainable economic activities. The sub-fund avoids investments in activities deemed harmful to society, such as thermal coal, tobacco, and operations related to controversial weapons.

### uitable for

The subfund is suitable for investors who are willing to assume higher risk and invest over the long term.

Top 10 Holdings as at 30.10.2024	ISIN	%
SNAP-ON	US8330341012	2,85
FASTENAL	US3119001044	2,79
TEXAS INSTRUMENTS	US8825081040	2,64
CISCO SYSTEMS	US17275R1023	2,63
SCREEN HOLDINGS	JP3494600004	2,62
LA FRANCAISE DES JEUX SAEM	FR0013451333	2,60
TENARIS	LU2598331598	2,58
PAYCHEX	US7043261079	2,58
EVOLUTION AB	SE0012673267	2,56
PACCAR	US6937181088	2,55



The summary risk indicator

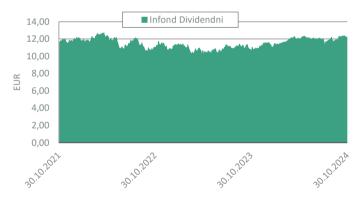


The risk indicator is based on the assumption that investor holds the fund for at least 5 years.

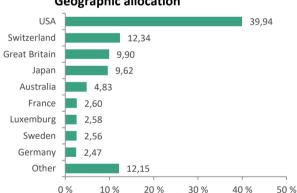
The summary risk indicator is a guide to the level of risk of this product compared to other products. It shows how likely it is that the product will lose money because of movements in the markets or because we are not able to pay you.

We have classified the fund as 4 out of 7, which is a medium risk class. The summary risk indicator is based on an estimate of the magnitude of fluctuations in the value of the asset unit. Depending on the fund's operations in the future, the summary risk indicator may change. The lowest category does not mean a risk-free investment. The Fund does not use any protection for future market performance, so you may lose all or part of your investment.

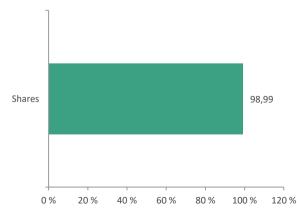
### **Fund Performance**



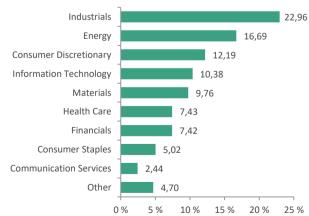
### Geographic allocation



### **Asset allocation**



### Sector allocation





SAVA INFOND, DRUŽBA ZA UPRAVLJANJE, D.O.O. Ulica Eve Lovše 7, 2000 Maribor

PERFORMANCE - 3 YR

+29,71%

+11,30%

PERFORMANCE - 5 YR

+68,28%

### Infond Umbrella Fund

## Infond Družbeno odgovorni, developed markets equity subfund

### **Investment policy**

The subfund primarily invests in stocks and equity target funds, with a regional focus predominantly on developed markets. It is a SFDR Article 8 complied, so it selects shares of globally recognized companies that meet both financial criteria and socially responsible business practices in line with the ESG strategy of Infond Družbeno odgovorni (Sustainability Investment Policy, www.infond.si).

### Suitable for

The subfund is suitable for investors who are willing to assume higher risk and invest over the long term.

Top 10 Holdings as at 30.10.2024	ISIN	%
TAIWAN SEMICONDUCTOR	US8740391003	4,73
NVIDIA	US67066G1040	4,12
ARISTA NETWORKS	US0404131064	3,99
BOOKING HOLDINGS	US09857L1089	3,26
ZURICH INSURANCE	CH0011075394	2,89
VENTAS	US92276F1003	2,77
ABB	CH0012221716	2,72
INTUITIVE SURGICAL	US46120E6023	2,68
ZOETIS	US98978V1035	2,67
SARTORIUS STEDIM BIOTECH	FR0013154002	2,63



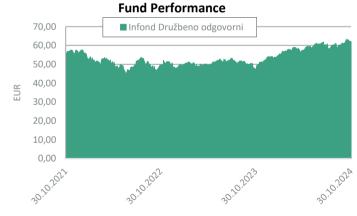
### The summary risk indicator



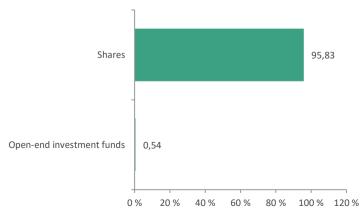
The risk indicator is based on the assumption that investor holds the fund for at least 5 years.

The summary risk indicator is a guide to the level of risk of this product compared to other products. It shows how likely it is that the product will lose money because of movements in the markets or because we are not able to pay you.

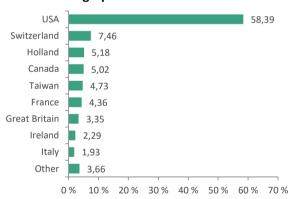
We have classified the fund as 4 out of 7, which is a medium risk class. The summary risk indicator is based on an estimate of the magnitude of fluctuations in the value of the asset unit. Depending on the fund's operations in the future, the summary risk indicator may change. The lowest category does not mean a risk-free investment. The Fund does not use any protection for future market performance, so you may lose all or part of your investment.



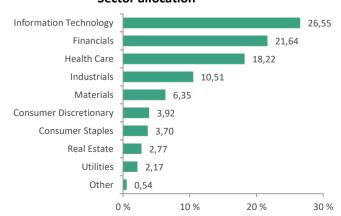
### Asset allocation



### Geographic allocation



### Sector allocation





SAVA INFOND, DRUŽBA ZA UPRAVLJANJE, D.O.O.

Ulica Eve Lovše 7, 2000 Maribor

PERFORMANCE - 3 YR

+17,45%

+8,53%

PERFORMANCE - 5 YR

+30,74%

### Infond Umbrella Fund

# Infond Evropa, equity subfund

### **Investment policy**

The subfund invests at least 85% of its assets in stocks and shares or units of equity target funds, with a regional focus on Europe. It has no sectoral limitations. It qualifies as a product under Article 8 of the SFDR Regulation, as it promotes environmental and social characteristics, considering that the companies it invests in adhere to good governance practices. The subfund is not obligated to invest in sustainable investments under the SFDR and will not include investments that consider the EU criteria for environmentally sustainable economic activities.

### Suitable for

The subfund is suitable for investors who are willing to assume higher risk and invest over the long term.

Top 10 Holdings as at 30.10.2024	ISIN	%
ASML HOLDING NV	NL0010273215	5,49
NOVO NORDISK	DK0062498333	5,20
NOVARTIS	CH0012005267	4,53
SU FP	FR0000121972	4,15
ABB	CH0012221716	3,59
THALES	FR0000121329	3,33
ING GROEP	NL0011821202	3,27
DEUTSCHE BOERSE AG	DE0005810055	3,25
SAP	DE0007164600	3,12
AIRBUS	NL0000235190	3,08



### The summary risk indicator

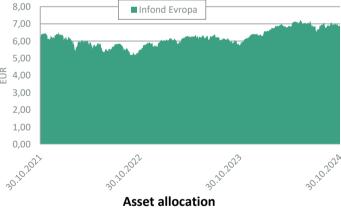


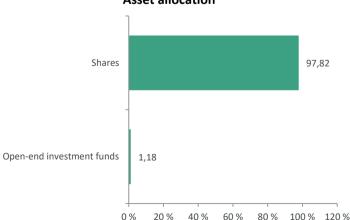
The risk indicator is based on the assumption that investor holds the fund for at least 5 years.

The summary risk indicator is a guide to the level of risk of this product compared to other products. It shows how likely it is that the product will lose money because of movements in the markets or because we are not able to pay you.

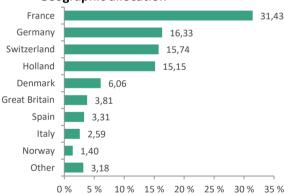
We have classified the fund as 4 out of 7, which is a medium risk class. The summary risk indicator is based on an estimate of the magnitude of fluctuations in the value of the asset unit. Depending on the fund's operations in the future, the summary risk indicator may change. The lowest category does not mean a risk-free investment. The Fund does not use any protection for future market performance, so you may lose all or part of your investment.

### **Fund Performance**

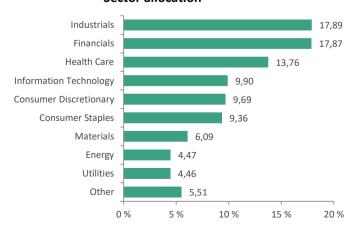




### **Geographic allocation**



### Sector allocation





SAVA INFOND, DRUŽBA ZA UPRAVLJANJE, D.O.O.

Ulica Eve Lovše 7, 2000 Maribor

+11,24%

PERFORMANCE - 3 YR

-2,14%

PERFORMANCE - 5 YI

+6,50%

### Infond Umbrella Fund

# Infond Globalni defenzivni, mixed subfund

### **Investment policy**

A global mixed defensive subfund with an emphasis on lower volatility and investment stability. Up to 35% of its assets are invested in global equities with no sectoral limitations. As a product aligned with Article 8 of the SFDR Regulation, it promotes environmental and social characteristics, considering that the companies it invests in adhere to good governance practices. The subfund is not obligated to invest in sustainable investments under the SFDR and will not include investments that consider the EU criteria for environmentally sustainable economic activities.

ISIN	
Net asset value (NAV)	
Total Net Assets (EUR)	
Initial charge	
Redemption fee	
Management fee	
Inception date	

Fund ov	erview as at 30.10.2024
	SI0021400476
	€41,64
	30.591.490€
	max. 3%
	0%
	1,65%
	01.07.1995

### Suitable for

50.00

The subfund is suitable for investors who are willing to assume modest risk and invest over the long term

Top 10 Holdings as at 30.10.2024	ISIN	%
SIJ - SIJ8	SI0032104489	3,63
REPUBLIC OF SERBIA - SERBIA 1.5	XS2015296465	2,52
REPUBLIKA SLOVENIJA - SLOREP 1.5	SI0002103487	2,27
WELLS FARGO - WFC 1.375	XS1400169931	2,22
ERSTE BANK - ERSTBK 0.875	AT0000A2GH08	2,19
FRANCE - FRTR 4.5	FR0010773192	2,09
REPUBLIC OF HUNGARY - REPHUN 1.125	XS2161992198	2,07
ROMANIA - ROMANI 2.875	XS1420357318	2,07
NVIDIA	US67066G1040	2,06
SANTANDER - SANTAN 1.125	XS1751004232	1,97

### The summary risk indicator



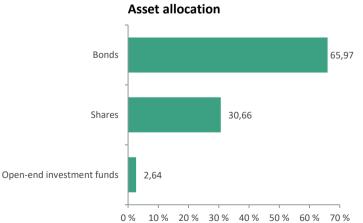
The risk indicator is based on the assumption that investor holds the fund for at least 3 years. The summary risk indicator is a guide to the level of risk of this product compared to other products. It shows how likely it is that the product will lose money because of movements in the markets or because we are not able to pay you.

We have classified the fund as 3 out of 7, which is a medium-low risk class. The summary risk indicator is based on an estimate of the magnitude of fluctuations in the value of the asset unit. Depending on the fund's operations in the future, the summary risk indicator may change. The lowest category does not mean a risk-free investment. The Fund does not use any protection for future market performance, so you may lose all or part of your investment.

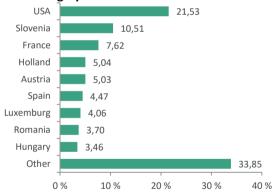
### **Fund Performance**

■ Infond Globalni defenzivni

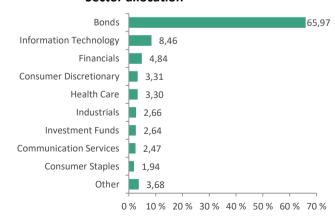




### **Geographic allocation**



### **Sector allocation**





SAVA INFOND, DRUŽBA ZA UPRAVLJANJE, D.O.O.

Ulica Eve Lovše 7, 2000 Maribor

+26,80%

PERFORMANCE - 3 YR

+15,20%

PERFORMANCE - 5 YR

+51,44%

### Infond Umbrella Fund

# Infond Globalni delniški, equity subfund

### **Investment policy**

Infond Globalni delniški is a global equity subfund, that invests in equities issued by companies worldwide with no sectoral limitation. At least 20 % of its assets is invested in developing countries

As a product aligned with Article 8 of the SFDR Regulation, it promotes environmental and social characteristics, considering that the companies it invests in adhere to good governance practices. The sub-fund is not obligated to invest in sustainable investments under the SFDR and will not include investments that consider the EU criteria for environmentally sustainable economic activities.

# ISIN Net asset value (NAV) Total Net Assets (EUR) Initial charge Redemption fee Management fee Inception date

Fund overview as at 30.10.2024
SI0021401136
€10,81
81.057.458 €
max. 3%
0%
2,25%
10.10.2008

### Suitable for

The subfund is suitable for investors who are willing to assume higher risk and invest over the long term

Top 10 Holdings as at 30.10.2024	ISIN	%
NVIDIA	US67066G1040	4,61
TAIWAN SEMICONDUCTOR	US8740391003	4,22
META PLATFORMS INC	US30303M1027	3,24
APPLE	US0378331005	3,15
MICROSOFT	US5949181045	3,11
TENCENT HOLDINGS	KYG875721634	2,41
AMAZON	US0231351067	2,02
ALPHABET	US02079K3059	1,99
MERCADOLIBRE	US58733R1023	1,84
ALIBABA GROUP HOLDING	KYG017191142	1,55

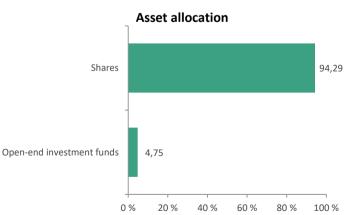
### The summary risk indicator

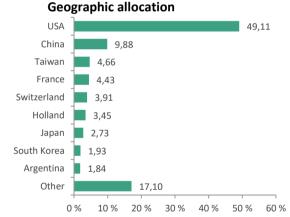


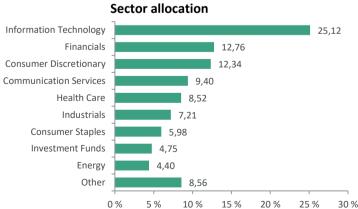
The risk indicator is based on the assumption that investor holds the fund for at least 5 years. The summary risk indicator is a guide to the level of risk of this product compared to other products. It shows how likely it is that the product will lose money because of movements in the markets or because we are not able to pay you.

We have classified the fund as 4 out of 7, which is a medium risk class. The summary risk indicator is based on an estimate of the magnitude of fluctuations in the value of the asset unit. Depending on the fund's operations in the future, the summary risk indicator may change. The lowest category does not mean a risk-free investment. The Fund does not use any protection for future market performance, so you may lose all or part of your investment.

# Fund Performance 12,00 10,00 8,00 4,00 2,00 0,00 30.10.707 30.10.707 30.10.707 30.10.707 30.10.707 30.10.707









SAVA INFOND, DRUŽBA ZA UPRAVLJANJE, D.O.O.

Ulica Eve Lovše 7, 2000 Maribor

SI0021401128

24.035.788 €

max. 3%

0%

2.00%

26.09.2008

+24,10%

+14,65%

+38,34%

### Infond Umbrella Fund

# Infond Globalni fleksibilni, mixed flexible subfund

### **Investment policy**

Infond Globalni fleksibilni is global mix flexible subfund of Infond Umbrella Funds. It invests in equities and bonds with niether geografical nor sectoral limitation.

The investment objective of the subfund does not include promoting environmental or social characteristics or sustainable investments, nor does it consider the EU criteria for environmentally sustainable economic activities. The subfund avoids investments in activities deemed harmful to society, such as thermal coal, tobacco, and operations related to

### Suitable for

Infond Globalni fleksibilni is geared toward investors who are looking for a mixture of safety, income and capital appreciation. The recommended duration of an investment is at least five

Top 10 Holdings as at 30.10.2024	ISIN	%
NVIDIA	US67066G1040	5,68
DEUTCHLAND - DBR 0	DE0001102549	3,16
EFSF - EFSF 3.375	EU000A1G0AT6	2,64
POZAVAROVALNICA SAVA	SI0021110513	2,61
NETHERLANDS GOVERNMENT - NETHER 0	NL0015000B11	2,59
FRANCE - FRTR 4.5	FR0010773192	2,51
ALPHABET	US02079K3059	2,42
ASML HOLDING NV	NL0010273215	2,35
EU - EU 0.1	EU000A283867	2,11
MICROSOFT	US5949181045	2,06

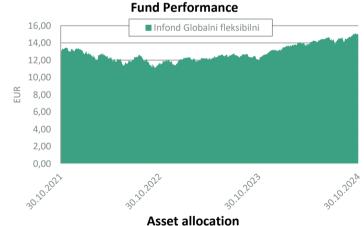


### The summary risk indicator

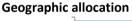
1	2	3	4	5	6	7
■ lowe	r risk			highe	r risk 🕨	

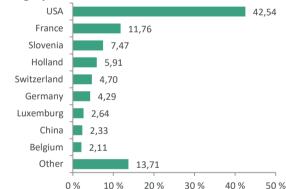
The risk indicator is based on the assumption that investor holds the fund for at least 5 years. The summary risk indicator is a guide to the level of risk of this product compared to other products. It shows how likely it is that the product will lose money because of movements in the markets or because we are not able to pay you.

We have classified the fund as 4 out of 7, which is a medium risk class. The summary risk indicator is based on an estimate of the magnitude of fluctuations in the value of the asset unit. Depending on the fund's operations in the future, the summary risk indicator may change. The lowest category does not mean a risk-free investment. The Fund does not use any protection for future market performance, so you may lose all or part of your investment.

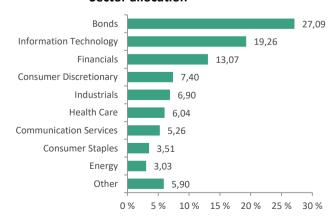








### Sector allocation





SAVA INFOND, DRUŽBA ZA UPRAVLJANJE, D.O.O.

Ulica Eve Lovše 7, 2000 Maribor

PERFORMANCE - 3 YR

+21,77% +8,67%

PERFORMANCE - 5 YR

+32,34%

### Infond Umbrella Fund

# Infond Globalni uravnoteženi, mixed subfund

### **Investment policy**

Infond Globalni uravnoteženi is the global balanced mixed subfund of the Infond
Umbrella Fund. It invests between 35% and 65% of assets in shares and unites of equity
target funds without regional or sectoral limitation.

As a product aligned with Article 8 of the SFDR Regulation, it promotes environmental and social characteristics, considering that the companies it invests in adhere to good governance practices. The subfund is not obligated to invest in sustainable investments under the SFDR and will not include investments that consider the EU criteria for environmentally sustainable economic activities.

### Suitable for

As a mixed subfund, Infond Globalni uravnoteženi is geared toward investors who are looking for a mixture of safety, income and modest capital appreciation. The recommended duration of an investment is at least five years.

Top 10 Holdings as at 30.10.2024	ISIN	%
NVIDIA	US67066G1040	5,10
NETHERLANDS GOVERNMENT - NETHER 0	NL0015000B11	3,12
DEUTCHLAND - DBR 0	DE0001102549	3,08
FRANCE - FRTR 4.5	FR0010773192	2,63
EFSF - EFSF 3.375	EU000A1G0AT6	2,49
EIB - EIB 0.25	XS2189259018	2,46
MICROSOFT	US5949181045	2,31
EU - EU 0.1	EU000A283867	2,29
REPUBLIC OF SERBIA - SERBIA 1.5	XS2015296465	2,21
META PLATFORMS INC	US30303M1027	1,86

# Investment policy SI0021400161 Net asset value (NAV) €97,15 Total Net Assets (EUR) 88.405.167 € Initial charge max. 3% Redemption fee 0% Management fee 2,00% Inception date 01.03.1994

### The summary risk indicator

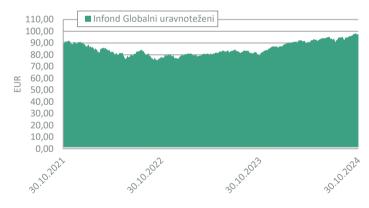


The risk indicator is based on the assumption that investor holds the fund for at least 5 years.

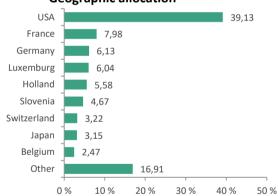
The summary risk indicator is a guide to the level of risk of this product compared to other products. It shows how likely it is that the product will lose money because of movements in the markets or because we are not able to pay you.

We have classified the fund as 3 out of 7, which is a medium-low risk class. The summary risk indicator is based on an estimate of the magnitude of fluctuations in the value of the asset unit. Depending on the fund's operations in the future, the summary risk indicator may change. The lowest category does not mean a risk-free investment. The Fund does not use any protection for future market performance, so you may lose all or part of your investment.

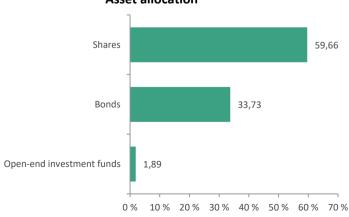
### **Fund Performance**



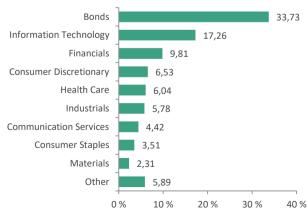
### Geographic allocation



### Asset allocation



### **Sector allocation**





SAVA INFOND, DRUŽBA ZA UPRAVLJANJE, D.O.O.

Ulica Eve Lovše 7, 2000 Maribor

+8,66%

PERFORMANCE - 3 YR

-29,03%

PERFORMANCE - 5 YE

-23,62%

### Infond Umbrella Fund

# Infond Kitajska, equity subfund

### **Investment policy**

Infond Kitajska, equity subfund of Infond Umbrella Fund, invests a minimum of 80% of its net assets in equities issued by companies of the subregion wider China (China, Hong Kong and Taiwan). The investment objective of the sub-fund does not include promoting environmental or social characteristics or sustainable investments, nor does it consider the EU criteria for environmentally sustainable economic activities. The sub-fund avoids investments in activities deemed harmful to society, such as thermal coal, tobacco, and operations related to controversial weapons.

### **Suitable for**

The subfund is suitable for investors who are willing to assume higher risk and invest over the long term.

Top 10 Holdings as at 30.10.2024	ISIN	%
ALIBABA GROUP HOLDING	KYG017191142	7,72
TENCENT HOLDINGS	KYG875721634	7,48
JD.COM	KYG8208B1014	5,88
BAIDU	KYG070341048	5,57
BYD	CNE100000296	4,22
LENOVO	HK0992009065	4,09
XIAOMI	KYG9830T1067	4,06
MEITUAN	KYG596691041	3,94
PDD HOLDINGS	US7223041028	3,71
CHINA CONSTRUCTION BANK	CNE1000002H1	3,26

	Fund overview as at 30.10.2024
ISIN	SI0021401433
Net asset value (NAV)	€10,90
Total Net Assets (EUR)	4.576.822€
Initial charge	max. 3%
Redemption fee	0%
Management fee	2,25%
Inception date	16.07.2011

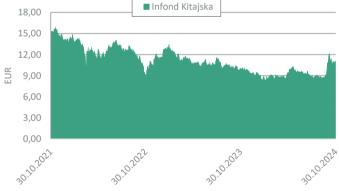
### The summary risk indicator

1	2	3	4	5	6	7
■ lowe	r risk			higher	risk 🕨	

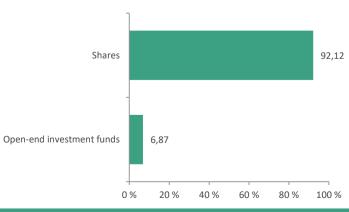
The risk indicator is based on the assumption that investor holds the fund for at least 5 years. The summary risk indicator is a guide to the level of risk of this product compared to other products. It shows how likely it is that the product will lose money because of movements in the markets or because we are not able to pay you.

We have classified the fund as 5 out of 7, which is a medium-high risk class. The summary risk indicator is based on an estimate of the magnitude of fluctuations in the value of the asset unit. Depending on the fund's operations in the future, the summary risk indicator may change. The lowest category does not mean a risk-free investment. The Fund does not use any protection for future market performance, so you may lose all or part of your investment.

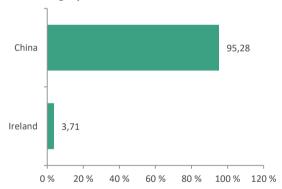
### **Fund Performance**



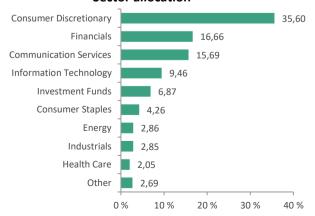
### **Asset allocation**



### **Geographic allocation**



### **Sector allocation**





SAVA INFOND, DRUŽBA ZA UPRAVLJANJE, D.O.O.

Ulica Eve Lovše 7, 2000 Maribor

PERFORMANCE - 1 YR +4,12%

PERFORMANCE - 3 YR

+0,15%

PERFORMANCE - 5 YR

-0,29%

Infond Umbrella Fund

# Infond Kratkoročne obveznice - EUR, bond subfund

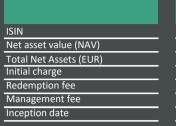
### **Investment policy**

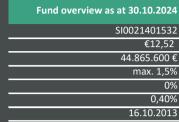
Infond Kratkoročne obveznice - EUR invests a min. of 80% of its net assets in bonds, bond funds and debt securities with average modified duration of portfolio between 1 and 3 years. As a product aligned with Article 8 of the SFDR Regulation, it promotes environmental and social characteristics, considering that the companies it invests in adhere to good governance practices. The sub-fund is not obligated to invest in sustainable investments under the SFDR and will not include investments that consider the EU criteria for environmentally sustainable economic activities.

### Suitable for

Investors with low risk tolerance or risk averse investors. A typical investment in a shortterm bond fund is at least 1 year.

Top 10 Holdings as at 30.10.2024	ISIN	%
FRTR 3.5 04/25/26	FR0010916924	3,11
EU - EU 3.125	EU000A3K4EN5	3,04
EIB - EIB 3.5	XS0755873253	3,03
REPUBLIC OF LITHUANIA - LITHUN 0.95	XS1619567677	3,00
REPUBLIC OF AUSTRIA - RAGB 1.2	AT0000A1FAP5	2,86
DEUTSCHLAND - DBR 0.5	DE0001102440	2,76
FRANCE - FRTR 0.5	FR0013407236	2,63
DEUTCHLAND - BKO 2.8	DE000BU22015	2,48
REPUBLIC OF ITALY - BTPS 4.5	IT0004644735	2,41
REPUBLIKA SLOVENIJA - SLOREP 5.125	SI0002103164	2,38





### The summary risk indicator

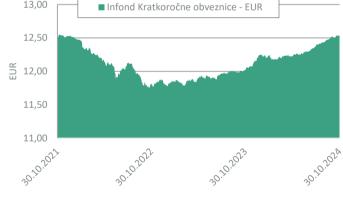


The risk indicator is based on the assumption that investor holds the fund for at least 1 year.

The summary risk indicator is a guide to the level of risk of this product compared to other products. It shows how likely it is that the product will lose money because of movements in the markets or because we are not able to pay you.

We have classified the fund as 2 out of 7, which is a low risk class. The summary risk indicator is based on an estimate of the magnitude of fluctuations in the value of the asset unit. Depending on the fund's operations in the future, the summary risk indicator may change. The lowest category does not mean a risk-free investment. The Fund does not use any protection for future market performance, so you may lose all or part of your investment.

### **Fund Performance**



4,39

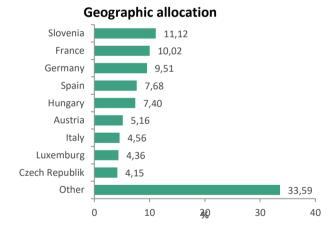
20

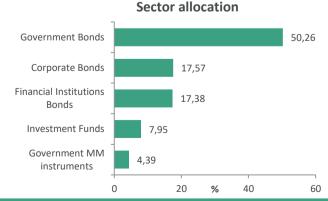
40 % 60

**Asset allocation** 

85,21

100





SAVA INFOND

Open-end investment funds

Money market instruments

**Bonds** 

SAVA INFOND, DRUŽBA ZA UPRAVLJANJE, D.O.O.

Ulica Eve Lovše 7, 2000 Maribor

+46,57%

-18,06%

+2,10%

### Infond Umbrella Fund

# Infond Megatrendi, equity subfund

### **Investment policy**

Infond Megatrendi, the equity subfund of the Infond Umbrella Fund, invests in shares of companies whose products and services are part of structural changes in society, the environment, technology and demography (megatrends).

The investment objective of the sub-fund does not include promoting environmental or social characteristics or sustainable investments, nor does it consider the EU criteria for activities deemed harmful to society, such as thermal coal, tobacco, and operations related to controversial weapons.

### Suitable for

The subfund is suitable for investors who are willing to assume higher risk and invest

Top 10 Holdings as at 30.10.2024	ISIN	%
NVIDIA	US67066G1040	4,73
PALANTIR TECHNOLOGIES	US69608A1088	4,56
SOFI TECHNOLOGIES	US83406F1021	4,39
CAMECO	CA13321L1085	4,23
SU FP	FR0000121972	4,04
TAIWAN SEMICONDUCTOR	US8740391003	3,55
NEXGEN ENERGY	CA65340P1062	3,48
TOKYO ELECTRON	JP3571400005	3,27
GLOBAL X URANIUM ETF	US37954Y8710	3,27
ADYEN	NL0012969182	3,24



### The summary risk indicator



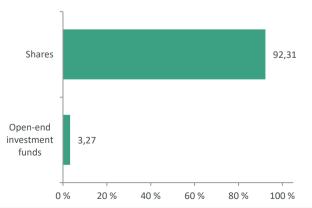
The risk indicator is based on the assumption that investor holds the fund for at least 5

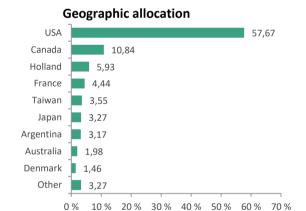
The summary risk indicator is a guide to the level of risk of this product compared to other products. It shows how likely it is that the product will lose money because of movements in the markets or because we are not able to pay you.

We have classified the fund as 5 out of 7, which is a medium-high risk class. The summary risk indicator is based on an estimate of the magnitude of fluctuations in the value of the asset unit. Depending on the fund's operations in the future, the summary risk indicator may change. The lowest category does not mean a risk-free investment. The Fund does not use any protection for future market performance, so you may lose all or part of your investment.

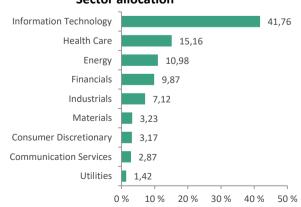
## **Fund Performance** ■ Infond Megatrendi 2.50 2.00 1,50 1,00 0.50 0.00 30.10.2023

### Asset allocation





### Sector allocation





SAVA INFOND, DRUŽBA ZA UPRAVLJANJE, D.O.O.

Ulica Eve Lovše 7, 2000 Maribor

+23,13%

PERFORMANCE - 3 YE

+15,31%

PERFORMANCE - 5 YR

+50,13%

### Infond Umbrella Fund

# Infond Naložbeni cilj 2040, target date subfund

### **Investment policy**

A professionally managed, well-diversified investment portfolio in a single fund. Infond Naložbeni cilj 2040 allocates assets among equity, bond and money market instruments based on its investment strategy.

The investment objective of the subfund does not include promoting environmental or social characteristics or sustainable investments, nor does it consider the EU criteria for environmentally sustainable economic activities. The subfund avoids investments in activities deemed harmful to society, such as thermal coal, tobacco, and operations related to

### Suitable for

Above all for investors with financial goal targeted around year 2040. On basis of its investment policy the subfund will gradualy turn from perdominantly equity to perdominantly bond subfund as aproaching year 2040.

Top 10 Holdings as at 30.10.2024		%
ISHARES EURO AGGREGATE BOND	IE00B3DKXQ41	4,53
ISHARES CORE EURO GOVERNMENT BOND	IE00B4WXJJ64	4,27
NVIDIA	US67066G1040	3,39
MICROSOFT	US5949181045	3,32
APPLE	US0378331005	2,58
AMAZON	US0231351067	2,43
SPDR BLOOMBERG BARCLAYS 1-3	IE00B6YX5F63	2,43
TAIWAN SEMICONDUCTOR	US8740391003	1,93
SALESFORCE	US79466L3024	1,61
ISHARES EUR HIGH YIELD CORP	IE00B66F4759	1,60



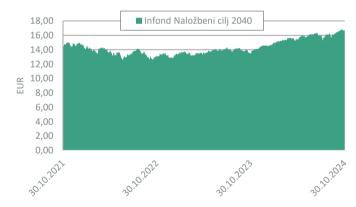
### The summary risk indicator



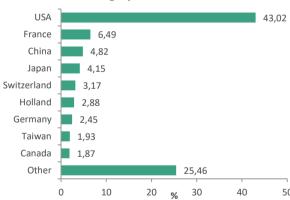
The risk indicator is based on the assumption that investor holds the fund for at least 3 years. The summary risk indicator is a guide to the level of risk of this product compared to other products. It shows how likely it is that the product will lose money because of movements in the markets or because we are not able to pay you.

We have classified the fund as 4 out of 7, which is a medium risk class. The summary risk indicator is based on an estimate of the magnitude of fluctuations in the value of the asset unit. Depending on the fund's operations in the future, the summary risk indicator may change. The lowest category does not mean a risk-free investment. The Fund does not use any protection for future market performance, so you may lose all or part of your investment.

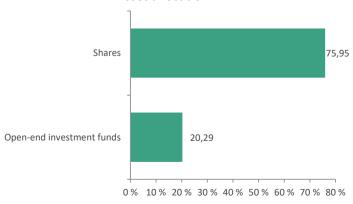
### **Fund Performance**



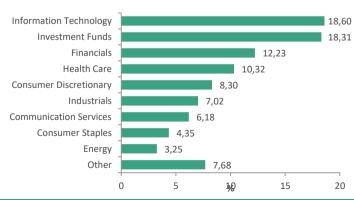
### Geographic allocation



### **Asset allocation**



### **Sector allocation**





SAVA INFOND, DRUŽBA ZA UPRAVLJANJE, D.O.O.

Ulica Eve Lovše 7, 2000 Maribor

PERFORMANCE - 3 YR

+6,37%

-12,39%

-12,82%

PERFORMANCE - 5 YR

### Infond Umbrella Fund

# Infond Obvezniški - EUR, bond subfund

### **Investment policy**

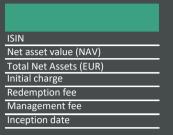
Infond Obvezniški - EUR, the bond subfund of Infond Umbrella Funds, invests a minimum of 80% of its net assets in bond funds and debt securities of issuers anywhere in the world, at least 70% are nominated in EURO.

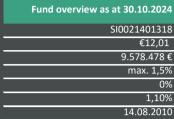
As a product aligned with Article 8 of the SFDR Regulation, it promotes environmental and social characteristics, considering that the companies it invests in adhere to good governance practices. The sub-fund is not obligated to invest in sustainable investments under the SFDR and will not include investments that consider the EU criteria for environmentally sustainable economic activities.

### Suitable for

Investors with low risk tolerance or risk averse investors

ISIN	%
AT0000A33SK7	5,20
EU000A283867	4,96
FR0010773192	4,85
DE0001102549	4,71
EU000A1G0AT6	4,42
NL0015000B11	4,34
XS1420357318	4,08
FI4000517677	3,67
SI0002103487	3,63
BE0000354630	3,48
	AT0000A33SK7 EU000A283867 FR0010773192 DE0001102549 EU000A1G0AT6 NL0015000B11 XS1420357318 FI4000517677 SI0002103487





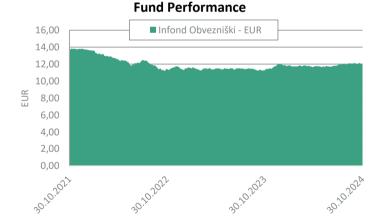
### The summary risk indicator

1	2	3	4	5	6	7
■ lowe	er risk	higher risk ▶				

The risk indicator is based on the assumption that investor holds the fund for at least 3

The summary risk indicator is a guide to the level of risk of this product compared to other products. It shows how likely it is that the product will lose money because of movements in the markets or because we are not able to pay you.

We have classified the fund as 2 out of 7, which is a low risk class. The summary risk indicator is based on an estimate of the magnitude of fluctuations in the value of the asset unit. Depending on the fund's operations in the future, the summary risk indicator may change. The lowest category does not mean a risk-free investment. The Fund does not use any protection for future market performance, so you may lose all or part of your

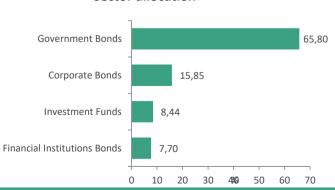


### Geographic allocation Slovenia Holland 9,62 Belgium 8.44 Romania 7.30 Luxemburg Austria 5,20 4,85 France Finland 4.74 Germany 4,71 Other 33,04 5 % 10 % 15 % 20 % 25 % 30 % 35 %

### Asset allocation

# Bonds 89,35 Open-end investment funds 20 40 % 60 100

### Sector allocation





SAVA INFOND, DRUŽBA ZA UPRAVLJANJE, D.O.O.

Ulica Eve Lovše 7, 2000 Maribor

+25,87%

PERFORMANCE - 3 YR

+17,43%

PERFORMANCE - 5 YR

+57,31%

### Infond Umbrella Fund

# Infond Razviti trgi, developed markets equity subfund

### **Investment policy**

Infond Razviti trgi is an equity subfund of the Infond Umbrella Fund. It invests a minimum of 80% of its net assets in equities issued by companies anywhere in the developed world with no sectoral limitation.

As a product aligned with Article 8 of the SFDR Regulation, it promotes environmental and social characteristics, considering that the companies it invests in adhere to good governance practices. The sub-fund is not obligated to invest in sustainable investments under the SFDR and will not include investments that consider the EU criteria for environmentally sustainable economic activities.

# ISIN Net asset value (NAV) Total Net Assets (EUR) Initial charge Redemption fee Management fee Inception date

Fund overview as	at 30.10.2024
	SI0021400179
	€19,69
	115.415.427€
	max. 3%
	0%
	2,25%
	01.09.2004

### Suitable for

The subfund is suitable for investors who are willing to assume higher risk and invest over the long term.

Top 10 Holdings as at 30.10.2024	ISIN	%
MICROSOFT	US5949181045	4,50
APPLE	US0378331005	4,42
NVIDIA	US67066G1040	4,07
AMAZON	US0231351067	3,32
ALPHABET	US02079K3059	2,80
META PLATFORMS INC	US30303M1027	1,90
SALESFORCE	US79466L3024	1,71
BROADCOM	US11135F1012	1,63
ISHARES MSCI CANADA ETF	US4642865095	1,59
JPMORGAN CHASE	US46625H1005	1,58

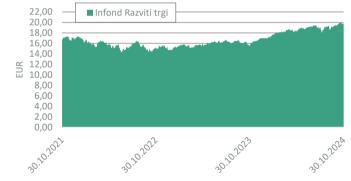
### The summary risk indicator



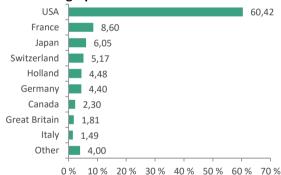
The risk indicator is based on the assumption that investor holds the fund for at least 5 years. The summary risk indicator is a guide to the level of risk of this product compared to other products. It shows how likely it is that the product will lose money because of movements in the markets or because we are not able to pay you.

We have classified the fund as 4 out of 7, which is a medium risk class. The summary risk indicator is based on an estimate of the magnitude of fluctuations in the value of the asset unit. Depending on the fund's operations in the future, the summary risk indicator may change. The lowest category does not mean a risk-free investment. The Fund does not use any protection for future market performance, so you may lose all or part of your investment.

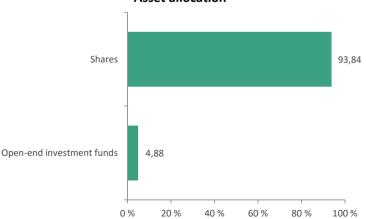
### **Fund Performance**



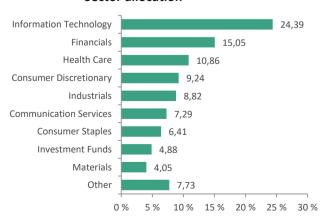
### **Geographic allocation**



### **Asset allocation**



### **Sector allocation**





SAVA INFOND, DRUŽBA ZA UPRAVLJANJE, D.O.O.

Ulica Eve Lovše 7, 2000 Maribor

at 30.10.2024

SI0021400344

27.213.469 €

€27,05

max. 3%

0%

2.25%

01.08.2007

PERFORMANCE - 1 YR

+26,20%

PERFORMANCE - 3 YR

+17,57%

PERFORMANCE - 5 YR

+73,62%

Infond Umbrella Fund

# Infond Select, developed market equity subfund

### **Investment policy**

Infond Select is a global equity subfund of developed markets. The subfund has no sectoral limitation. Its assets are invested in a focused portfolio of between 25 and 40 high quality business that are potentially positioned for long-term growth.

As a product aligned with Article 8 of the SFDR Regulation, it promotes environmental and social characteristics, considering that the companies it invests in adhere to good governance practices. The sub-fund is not obligated to invest in sustainable investments under the SFDR and will not include investments that consider the EU criteria for environmentally sustainable economic activities.

### Suitable for

The subfund is suitable for investors who are willing to assume higher risk and invest over the long term.

Top 10 Holdings as at 30.10.2024	ISIN	%
BERKSHIRE HATHAWAY	US0846707026	4,79
MICROSOFT	US5949181045	4,56
AMAZON	US0231351067	4,45
PINTEREST	US72352L1061	4,32
NVIDIA	US67066G1040	4,26
ALPHABET	US02079K3059	4,15
APPLE	US0378331005	3,99
BLACKROCK	US09290D1019	3,83
ROCHE HOLDING	CH0012032048	3,64
SALESFORCE	US79466L3024	3,32

	Fund overview a
ISIN	
Net asset value (NAV)	
Total Net Assets (EUR)	
Initial charge	
Redemption fee	
Management fee	
Inception date	

### The summary risk indicator

Switzerland

Great Britain

Holland

France

Germany

Denmark

1	2	3	4	5	6	7
■ lowe	er risk			higl	her risk	<b>&gt;</b>

The risk indicator is based on the assumption that investor holds the fund for at least 5 years.

The summary risk indicator is a guide to the level of risk of this product compared to other products. It shows how likely it is that the product will lose money because of movements in the markets or because we are not able to pay you.

We have classified the fund as 4 out of 7, which is a medium risk class. The summary risk indicator is based on an estimate of the magnitude of fluctuations in the value of the asset unit. Depending on the fund's operations in the future, the summary risk indicator may change. The lowest category does not mean a risk-free investment. The Fund does not use any protection for future market performance, so you may lose all or part of your investment.

Geographic allocation

8,74

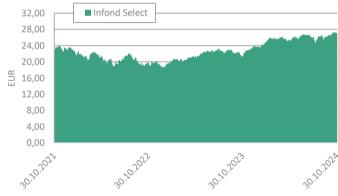
8.59

6,08

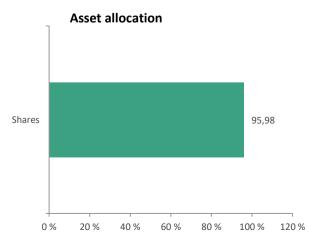
1.61

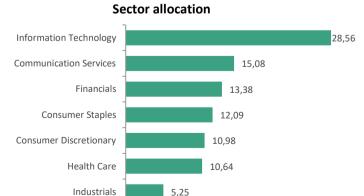
0 99

### **Fund Performance**



# Japan 0,99 0,99 0 % 20 %





10 %

15 %

20 %

25 %

30 %

40 %

60 %

80 %

SAVA

SAVA INFOND, DRUŽBA ZA UPRAVLJANJE, D.O.O.

Ulica Eve Lovše 7, 2000 Maribor

Tel: 02 229 74 40, Fax: 02 229 74 89; E: info@infond.si

PERFORMANCE - 3 YR

+3,81% +25,99%

PERFORMANCE - 5 YR

+33,14%

### Infond Umbrella Fund

# Infond Surovine in energija, equity subfund

### **Investment policy**

Infond Surovine in energija (Equity Subfund of Infond Umbrella Fund) invests primarily in common stocks and normally invests at least 80% of assets in securities of companies from sectors Energy and Materials, according to GICS classification.

The investment objective of the subfund does not include promoting environmental or social characteristics or sustainable investments, nor does it consider the EU criteria for environmentally sustainable economic activities. The subfund avoids investments in activities deemed harmful to society, such as thermal coal, tobacco, and operations related to controversial weapons.

### Suitable for

The subfund is suitable for investors who are willing to assume higher risk and invest over the long term.

Top 10 Holdings as at 30.10.2024	ISIN	%
EXXON MOBIL	US30231G1022	8,54
CHEVRON	US1667641005	6,73
CAMECO	CA13321L1085	4,51
LINDE	IE000S9YS762	4,45
AIR LIQUIDE	FR0000120073	3,65
BHP GROUP	AU000000BHP4	3,55
EOG RESOURCES	US26875P1012	3,40
TOTAL	FR0000120271	3,34
SOUTHERN COPPER CORPORATION	US84265V1052	3,16
IVANHOE MINES LTD	CA46579R1047	3,13

	Fund overview as at 30.10.2024
ISIN	SI0021400500
Net asset value (NAV)	€15,36
Total Net Assets (EUR)	8.846.981 €
Initial charge	max. 3%
Redemption fee	0%
Management fee	2,25%
Inception date	03.10.2005

### The summary risk indicator

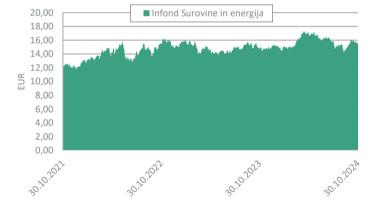
1	2	3	4	5	6	7
■ lowe	er risk			hig	her risk	<b>&gt;</b>

The risk indicator is based on the assumption that investor holds the fund for at least 5 years.

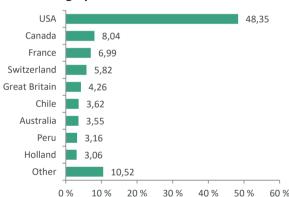
The summary risk indicator is a guide to the level of risk of this product compared to other products. It shows how likely it is that the product will lose money because of movements in the markets or because we are not able to pay you.

We have classified the fund as 6 out of 7, which is the second-highest risk class. The summary risk indicator is based on an estimate of the magnitude of fluctuations in the value of the asset unit. Depending on the fund's operations in the future, the summary risk indicator may change. The lowest category does not mean a risk-free investment. The Fund does not use any protection for future market performance, so you may lose all or part of your investment.

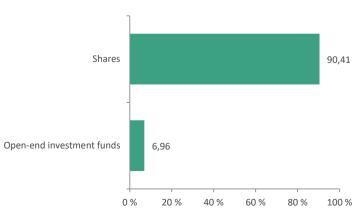
### **Fund Performance**



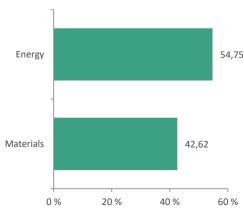
### **Geographic allocation**



### Asset allocation



### Sector allocation





SAVA INFOND, DRUŽBA ZA UPRAVLJANJE, D.O.O.
Ulica Eve Lovše 7, 2000 Maribor
Tel: 02 229 74 40, Fax: 02 229 74 89; E: info@infond.si

PERFORMANCE - 1 YR

+49,55%

+40,91%

+162,13%

### Infond Umbrella Fund

# Infond Tehnologija, equity subfund

### **Investment policy**

Infond Tehnologija, the equity subfund of the Infond Umbrella Fund, invests primarly in equities of companies from IT and IT related companies without geografical limitation. As a product aligned with Article 8 of the SFDR Regulation, it promotes environmental and social characteristics, considering that the companies it invests in adhere to good governance practices. The sub-fund is not obligated to invest in sustainable investments environmentally sustainable economic activities.

### Suitable for

The subfund is suitable for investors who are willing to assume higher risk and invest

Top 10 Holdings as at 30.10.2024	ISIN	%
NVIDIA	US67066G1040	8,73
BROADCOM	US11135F1012	7,63
SERVICENOW	US81762P1021	7,43
MICROSOFT	US5949181045	7,37
ARISTA NETWORKS	US0404131064	5,87
META PLATFORMS INC	US30303M1027	4,66
ALPHABET	US02079K3059	4,58
APPLE	US0378331005	4,52
TAIWAN SEMICONDUCTOR	US8740391003	4,45
AMAZON	US0231351067	4,38

	Fund overview as at 30.10.2024
ISIN	SI0021400914
Net asset value (NAV)	€145,72
Total Net Assets (EUR)	218.249.004 €
Initial charge	max. 3%
Redemption fee	0%
Management fee	2,25%
Inception date	01.10.2007

### The summary risk indicator



The risk indicator is based on the assumption that investor holds the fund for at least 5

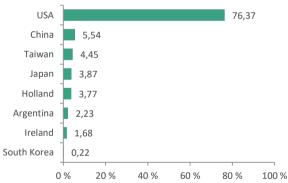
The summary risk indicator is a guide to the level of risk of this product compared to other products. It shows how likely it is that the product will lose money because of movements in the markets or because we are not able to pay you.

We have classified the fund as 5 out of 7, which is a medium-high risk class. The summary risk indicator is based on an estimate of the magnitude of fluctuations in the value of the asset unit. Depending on the fund's operations in the future, the summary risk indicator may change. The lowest category does not mean a risk-free investment. The Fund does not use any protection for future market performance, so you may lose all or part of your investment.

### **Fund Performance** ■ Infond Tehnologija 160,00 140,00 120,00 100,00 80,00 60,00 40,00 20.00 0,00



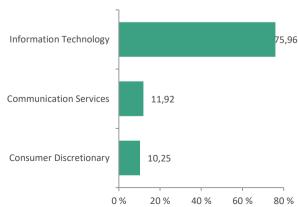
### Geographic allocation







### Sector allocation





SAVA INFOND, DRUŽBA ZA UPRAVLJANJE, D.O.O.

Ulica Eve Lovše 7, 2000 Maribor

PERFORMANCE - 3 YR

+26,42%

+0,85%

PERFORMANCE - 5 YR

+17,89%

### Infond Umbrella Fund

# Infond Trgi v razvoju, equity subfund

### **Investment policy**

Infond Trgi v razvoju (Equity Subfund of Infond Umbrella Fund) invests primarily in equities of companies based in the Emerging markets, without sectoral limitation. The investment objective of the subfund does not include promoting environmental or social characteristics or sustainable investments, nor does it consider the EU criteria for environmentally sustainable economic activities. The subfund avoids investments in activities deemed harmful to society, such as thermal coal, tobacco, and operations related to controversial weapons.

### Suitable for

The subfund is suitable for investors who are willing to assume higher risk and invest over the long term.

Top 10 Holdings as at 30.10.2024	ISIN	%
TAIWAN SEMICONDUCTOR	US8740391003	8,89
ISHARES MSCI TAIWAN INDEX FUND	US46434G7723	4,20
TENCENT HOLDINGS	KYG875721634	4,13
MAKEMYTRIP	MU0295S00016	3,54
SAMSUNG	US7960508882	3,38
NASPERS	ZAE000325783	3,35
ICICI BANK	US45104G1040	3,33
MERCADOLIBRE	US58733R1023	3,11
XIAOMI	KYG9830T1067	3,11
SOUTHERN COPPER CORPORATION	US84265V1052	2,99



F 1 1 1 1 20 40 2024
Fund overview as at 30.10.2024
SI0021400518
€28,82
34.799.727 €
max. 3%
0%
2,25%
03.10.2005

### The summary risk indicator

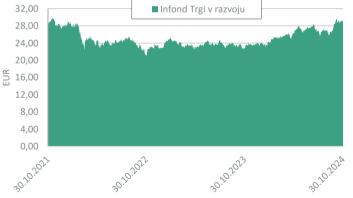


The risk indicator is based on the assumption that investor holds the fund for at least 5 years.

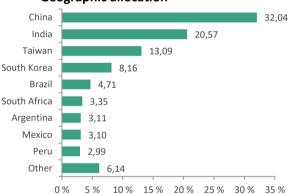
The summary risk indicator is a guide to the level of risk of this product compared to other products. It shows how likely it is that the product will lose money because of movements in the markets or because we are not able to pay you.

We have classified the fund as 5 out of 7, which is a medium-high risk class. The summary risk indicator is based on an estimate of the magnitude of fluctuations in the value of the asset unit. Depending on the fund's operations in the future, the summary risk indicator may change. The lowest category does not mean a risk-free investment. The Fund does not use any protection for future market performance, so you may lose all or part of your investment.

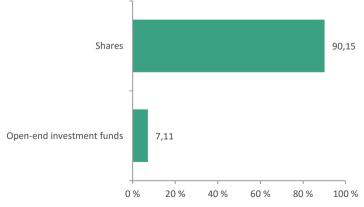
### **Fund Performance**



### Geographic allocation



### Asset allocation



### Sector allocation





SAVA INFOND, DRUŽBA ZA UPRAVLJANJE, D.O.O.
Ulica Eve Lovše 7, 2000 Maribor

PERFORMANCE - 3 YR

+28,89%

PERFORMANCE - 5 YR

+84,50%

### Infond Umbrella Fund

+35,53%

# Infond ZDA, equity subfund

### **Investment policy**

Infond ZDA invests mainly in the shares of companies with the registered office or predominant part of operations in United States of America. The fund has no sectoral limitation

As a product aligned with Article 8 of the SFDR Regulation, it promotes environmental and social characteristics, considering that the companies it invests in adhere to good governance practices. The sub-fund is not obligated to invest in sustainable investments under the SFDR and will not include investments that consider the EU criteria for environmentally sustainable economic activities.

### Suitable for

The subfund is suitable for investors who are willing to assume higher risk and invest over the long term.

Top 10 Holdings as at 30.10.2024	ISIN	%
NVIDIA	US67066G1040	6,51
APPLE	US0378331005	5,74
MICROSOFT	US5949181045	5,17
AMAZON	US0231351067	4,20
ALPHABET	US02079K3059	3,65
SALESFORCE	US79466L3024	3,19
META PLATFORMS INC	US30303M1027	3,13
APPLIED MATERIALS	US0382221051	2,87
SERVICENOW	US81762P1021	2,64
ANALOG DEVICES	US0326541051	2,16



### The summary risk indicator

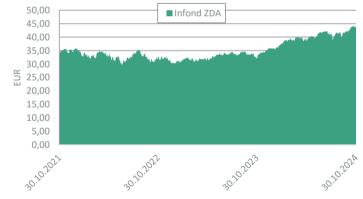


The risk indicator is based on the assumption that investor holds the fund for at least 5 years.

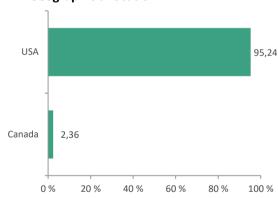
The summary risk indicator is a guide to the level of risk of this product compared to other products. It shows how likely it is that the product will lose money because of movements in the markets or because we are not able to pay you.

We have classified the fund as 5 out of 7, which is a medium-high risk class. The summary risk indicator is based on an estimate of the magnitude of fluctuations in the value of the asset unit. Depending on the fund's operations in the future, the summary risk indicator may change. The lowest category does not mean a risk-free investment. The Fund does not use any protection for future market performance, so you may lose all or part of your investment.

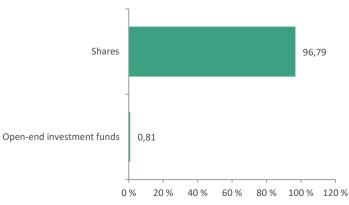
### **Fund Performance**



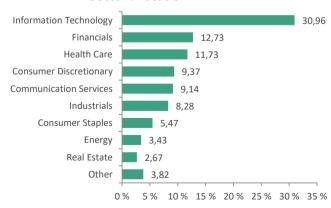
### **Geographic allocation**



### **Asset allocation**



### Sector allocation





SAVA INFOND, DRUŽBA ZA UPRAVLJANJE, D.O.O.
Ulica Eve Lovše 7, 2000 Maribor

PERFORMANCE - 3 YR

+15,40%

PERFORMANCE - 5 YR

+40,04%

### Infond Umbrella Fund

+16,11%

# Infond Zdravstvo, equity subfund

### **Investment policy**

Infond Zdravstvo, equity subfund of Infond Umbrella fund invests mainly in the shares of sectorally limited portfolios of companies from the Healthcare sector (pharmaceuticals and biotechnology, medical equipment industry...).

As a product aligned with Article 8 of the SFDR Regulation, it promotes environmental and social characteristics, considering that the companies it invests in adhere to good governance practices. The sub-fund is not obligated to invest in sustainable investments under the SFDR and will not include investments that consider the EU criteria for environmentally sustainable economic activities.

### Suitable for

The subfund is suitable for investors who are willing to assume higher risk and invest over the long term.

Top 10 Holdings as at 30.10.2024	ISIN	%
ELI LILY & CO	US5324571083	8,28
UNITEDHEALTH	US91324P1021	7,74
NOVO NORDISK	US6701002056	4,19
INTUITIVE SURGICAL	US46120E6023	3,96
BOSTON SCIENTIFIC	US1011371077	3,91
ABBVIE	US00287Y1091	3,82
MERCK & CO	US58933Y1055	3,68
ASTRAZENECA	GB0009895292	3,57
ROCHE HOLDING	CH0012032048	3,50
ABBOTT LABORATORIES	US0028241000	3,19



### The summary risk indicator



The risk indicator is based on the assumption that investor holds the fund for at least 5 years.

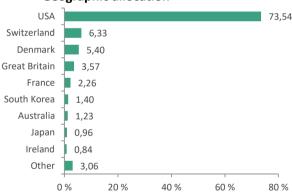
The summary risk indicator is a guide to the level of risk of this product compared to other products. It shows how likely it is that the product will lose money because of movements in the markets or because we are not able to pay you.

We have classified the fund as 4 out of 7, which is a medium risk class. The summary risk indicator is based on an estimate of the magnitude of fluctuations in the value of the asset unit. Depending on the fund's operations in the future, the summary risk indicator may change. The lowest category does not mean a risk-free investment. The Fund does not use any protection for future market performance, so you may lose all or part of your investment.

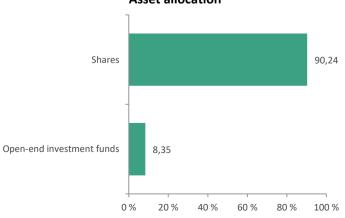
### Geographic allocation



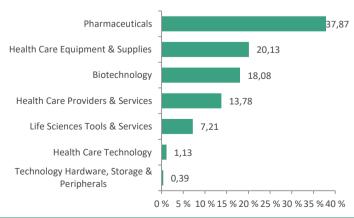
### Geographic allocation



### Asset allocation



### Sector allocation





SAVA INFOND, DRUŽBA ZA UPRAVLJANJE, D.O.O.

Ulica Eve Lovše 7, 2000 Maribor



Please refer to the Prospectus, including the management rules of the Infond Umbrella Fund, and the Key Investor Information Document of each subfund. All documents and information regarding the operations of the Infond Umbrella Fund subfunds are published on the website www.infond.si, under the presentation tabs of each individual subfund in Slovene language.

The subfunds included in the monthly report of the Infond Umbrella Fund are suitable for investors who plan to save in the fund for at least the recommended number of years, are willing to take on certain investment risks, and are aware of the possibility of loss of assets. The funds are intended for investors who have free financial resources and wish to diversify them into various forms of investments. Investors do not need specific knowledge and experience with mutual funds and financial markets to invest in the fund.

The subfunds of the Infond Umbrella Fund are actively managed. The performance is measured against the benchmark index, which is stated in the Key Investor Information Document of each subfund. The fund's investment portfolio is not constrained by the investment structure of the benchmark index, but part of the fund's investments often also constitute a part of the benchmark index.

Past performance does not perdict future returns. The maximum entry fees can reach up to 3%, and the maximum exit fees up to 3%. The mentioned fees reduce the displayed return. Future performance is subject to taxation which depends on the personal situation of each investor, and which may change in the future. What you will get will vary depending on how the market performs and how long you keep the investment.

Sava Infond, družba za upravljanje, d.o.o., Ulica Eve Lovše 7, SI-2000 Maribor.

Tel.:+386 2 229 7440, Mail: info(at)infond.si, www.infond.si. Our languages of communication are Slovene, English and German.